# Official Journal

of the European Communities

Ι

ISSN 0378-6988

L 350

Volume 41 28 December 1998

Legislation

Contents

English edition

Acts whose publication is obligatory

*	Directive 98/69/EC of the European Parliament and of the Council of 13 October 1998 relating to measures to be taken against air pollution by emissions from motor vehicles and amending Council Directive 70/220/ERC	1
	Commission statements	57
	Statement by the European Parliament and the Council	57
*	Directive 98/70/EC of the European Parliament and of the Council of 13 October 1998 relating to the quality of petrol and diesel fuels and amending Council Directive 93/12/EEC	58
	Commission statements	68

Price: 19.50 ECU



Acts whose titles are printed in light type are those relating to day-to-day management of agricultural matters, and are generally valid for a limited period.

The titles of all other Acts are printed in bold type and preceded by an asterisk.

I

(Acts whose publication is obligatory)

# DIRECTIVE 98/69/EC OF THE EUROPEAN PARLIAMENT AND OF THE COUNCIL

## of 13 October 1998

relating to measures to be taken against air pollution by emissions from motor vehicles and amending Council Directive 70/220/EEC

THE EUROPEAN PARLIAMENT AND THE COUNCIL OF THE EUROPEAN UNION,

Having regard to the Treaty establishing the European Community, and in particular Article 100a thereof,

the Having regard the proposals from to Commission (1),

Having regard to the Opinion of the Economic and Social Committee  $(^2)$ .

Acting in accordance with the procedure laid down in Article 189 b of the Treaty (3), in the light of the joint text approved on 29 June 1998 by the Conciliation Committee.

- (1) Whereas measures should be adopted within the framework of the internal market;
- Whereas the first programme of action of the (2)European Community on protection of the environment (4), approved by the Council on 22 November 1973, called for account to be taken of the latest scientific advances in combating

(<sup>4</sup>) OJ C 112, 20.12.1973, p. 1.

atmospheric pollution caused by gases emitted from motor vehicles and for Directives adopted previously to be amended accordingly; whereas the fifth programme of action, which in its general approach was approved by the Council in its Resolution of 1 February 1993 (5), provided for additional efforts to be made for a considerable reduction in the present level of emissions of pollutants from motor vehicles; whereas this fifth programme also set targets in terms of emission reductions for various pollutants on the understanding that emissions from both mobile and stationary sources would have to be reduced;

Whereas Council Directive 70/220/EEC (6) lays (3)down the limit values for carbon monoxide and unburnt hydrocarbon emissions from the engines of such vehicles; whereas these limit values were first reduced by Council Directive 74/290/EEC (7) and supplemented, in accordance with Commission Directive 77/102/EEC (8), by limit values for permissible emissions of nitrogen oxides; whereas the limit values for these three types of pollution were successively reduced by Commission Directive 78/665/EEC (<sup>9</sup>) Council and Directives 83/351/EEC (10) and 88/76/EEC (11); whereas limit values for particulate pollutant emissions from diesel engines were introduced by Council Directive 88/436/EEC (12); whereas more stringent

- (6) OJ L 76, 6.4.1970, p. 1. Directive as last amended by Directive 96/69 of the European Parliament and of the Council (OJ L 282, 1.11.1996, p. 64).
- (<sup>7</sup>) OJ L 159, 15.6.1974, p. 61.
  (<sup>8</sup>) OJ L 32, 3.2.1977, p. 32.
- (<sup>9</sup>) OJ L 223, 14.8.1978, p. 48.
- (<sup>10</sup>) OJ L 197, 20.7.1983, p. 1.
- (<sup>11</sup>) OJ L 36, 9.2.1988, p. 1.
- (<sup>12</sup>) OJ L 214, 6.8.1988, p. 1.

<sup>(1)</sup> OJ C 77, 11.3.1997, p. 8 and

OJ C 106, 4.4.1997, p. 6.

<sup>&</sup>lt;sup>2</sup>) OJ C 206, 7.7.1997, p. 113.

<sup>(3)</sup> Opinions of the European Parliament of 10 April 1997 and of 18 February 1998, (OJ C 132, 28.4.1997, p. 170 and OJ C 80, 16.3.1998, p. 128), Common Positions of the Council of 7 October 1997 and of 23 March 1998 (OJ C 351, 19.11.1997, p. 13 and OJ C 161, 27.5.1998, p. 45), and Decisions of the European Parliament, second reading, of 30 April 1998 (OJ C 152, 18.5.1998, p. 41) and, third reading of 15 September 1998 (not yet published in the Official Journal). Decision of the Council of 17 September 1998.

<sup>(&</sup>lt;sup>5</sup>) OJ C 138, 17.5.1993, p. 1.

European standards for the emissions of gaseous pollutants from motor vehicles below 1 400 cm<sup>3</sup> were introduced by Council Directive 89/458/EEC (1); whereas these standards have been extended to all passenger cars independently of their engine capacity on the basis of an improved test procedure comprising European an extra-urban driving cycle; whereas requirements relating to evaporative emissions and to the durability of emission-related vehicle components as well as more stringent particulate pollutant standards for motor vehicles equipped with diesel engines were introduced by Council Directive 91/441/EEC (2); whereas Directive 94/12/EC of the European Parliament and of the Council (3) introduced more stringent limit values for all pollutants and a new method for checking on the conformity of production; whereas passenger cars designed to carry more than six occupants and having a maximum mass of more than 2 500 kg, light commercial vehicles, and off-road vehicles, covered by Directive 70/220/EEC, which previously benefited from less stringent standards, have since been subject, pursuant to Council Directive 93/59/EEC (4) and Directive 96/69/EC of the European Parliament and of the Council (5), to standards as stringent as the respective standards for passenger cars, taking into account the specific conditions of these vehicles;

- (4) Whereas an additional effort should be undertaken in order to commercialise more environmentally friendly vehicles; whereas, in the sectors of public and collective passenger transport and urban freight distribution, an increased share of more environmentally friendly vehicles should be aimed at;
- (5) Whereas Article 4 of Directive 94/12/EC requires that the Commission propose standards which will be enforced after the year 2000, according to a new multi-faceted approach, based on a comprehensive assessment of costs and efficiency of all measures aimed at reducing road transport pollution; whereas the proposal should, besides the tightening of car emission standards, include complementary measures such as an improvement in fuel quality and a strengthening of the maintenance motor-vehicle inspection and programme; whereas the proposal should be based

- (<sup>2</sup>) OJ L 242, 30.8.1991, p. 1.
- (<sup>3</sup>) OJ L 100, 19.4.1994, p. 42.
- (<sup>4</sup>) OJ L 186, 28.7.1993, p. 21.
- (<sup>5</sup>) OJ L 282, 1.11.1996, p. 64.

on the establishment of air quality criteria and associated emission reduction objectives and an evaluation of the cost-effectiveness of each package of measures, taking into account the potential contribution of other measures such as traffic management, enhancement of urban public transport, new propulsion technologies or the use of alternative fuels; whereas, given the urgency of community action on the limitation of pollutant emissions by motor vehicles, the present proposals are also based on present or anticipated best available anti-pollution technologies which are liable to speed up the replacement of polluting motor vehicles;

- (6) Whereas an adequate framework should be created as soon as possible to accelerate the introduction on to the market of vehicles with innovative propulsion technologies and vehicles which use alternative fuels with a low environmental impact; whereas the introduction of vehicles with alternative fuels can produce a significant improvement in the quality of city air;
- (7) Whereas, in order to help resolve the problem of atmospheric pollution, it is necessary to step in with a global strategy, encompassing the technological, management and tax aspects, for the development of sustainable mobility, taking into account the specific characteristics of the various European urban areas;
- Whereas the Commission has implemented a (8)European programme on air quality, road traffic emissions, fuels and engines technologies (the Auto/Oil Programme) with a view to fulfilling the requirements of Article 4 of Directive 94/12/EC; whereas the Commission has implemented the APHEA Project which estimates the external costs of air pollution by motor vehicles at 0,4 % of EU GNP, and further assessments conclude that the external costs amount to 3 % of EU GNP, whereas the Commission has implemented the 'Car of Tomorrow' Action Plan which strives to contribute to the promotion of the 'Car of Tomorrow' which will be clean, safe, energy efficient and 'intelligent'; whereas this action plan enforces Community action promoting R & D leading to clean cars and whereas neither the R & D efforts undertaken in the framework of the 'Car of Tomorrow' Action Plan nor EU competitiveness in automobile R & D should be jeopardised; whereas the European motor vehicle and oil industries have carried out the European Programme on Emissions, fuels and Engine Technologies (EPEFE) to determine the contribution which can be made both by future

<sup>(&</sup>lt;sup>1</sup>) OJ L 226, 3.8.1989, p. 1.

vehicles and the fuels which propel them; whereas the Auto/Oil and EPEFE programmes strive to ensure that proposals for Directives on polluting emissions seek the best solutions for both the citizen and for the economy; whereas the need for Community action for the forthcoming Steps 2000 and 2005 has become urgent; whereas it has become apparent that a further improvement of car emission technology is necessary with a view to achieving air quality in the year 2010 as described in the Commission communication on the Auto/Oil Programme;

- (9) Whereas it is important to give weight to factors such as fluctuations as a result of competitive developments, the real distribution of costs between the industries taking part with a view to the annual reduction of emissions, costs avoided elsewhere by investment in a given area and reductions in the burden on the economy;
- (10) Whereas the improvement of requirements for new passenger cars and light commercial vehicles in Directive 70/220/EEC constitutes part of a consistent global Community strategy which will also include a revision of standards for light commercial vehicles and heavy duty vehicles from the year 2000, an improvement of motor fuels and more accurate assessment of in-service vehicle emission performance; whereas alongside these measures, additional cost-effective local measures will nevertheless be needed to achieve the air-quality criteria in the most polluting areas;
- (11) Whereas Directive 70/220/EEC is one of the separate Directives under the type-approval procedure laid down by Council Directive 70/156/EEC of 6 February 1970 on the approximation of the laws of the Member States relating to the type-approval of motor vehicles and their trailers (<sup>1</sup>); whereas the objective of reducing the level of pollutant emissions from motor vehicles cannot be sufficiently achieved by individual Member States and can therefore be better achieved by the approximation of the laws of the Member States relating to go the member States relating to the type approval of the laws of the Member States and can therefore be better achieved by the approximation of the laws of the Member States relating to measures to be taken against air pollution by motor vehicles;

Whereas reductions of the Type I test limits (12)applicable from the year 2000 (corresponding to a drop of 40 % in nitrogen oxides, 40 % in total hydrocarbons, 30 % in carbon monoxide for petrol-driven passenger cars, 20 % in nitrogen oxides, 20 % in the combined value for hydrocarbons plus nitrogen oxides, 40 % in carbon monoxide, 35 % in particulates for indirect injection diesel passenger cars and 40 % in nitrogen oxides, 40 % in the combined value for hydrocarbons plus nitrogen oxides, 40 % in carbon monoxide and 50 % in particulates for direct-injection diesel passenger cars and a reduction of 20 % in nitrogen oxides, 65 % in hydrocarbons, 40 % in carbon monoxide and 35 % in particulates for diesel light commercial vehicles) have been identified as key measures to achieve sufficient medium-term air quality; whereas these reductions have been applied to hydrocarbons and nitrogen oxides on the assumption that nitrogen oxides represent respectively 45 % and 80 % of the weight of the combined value measured for petrol/diesel passenger cars complying with Directive 94/12/EC and Directive 96/69/EC respectively; whereas separate limit values are now normally fixed for petrol-driven vehicles in order to monitor the emissions of both pollutants; whereas a combined limit value is maintained for diesel vehicles for which the Stage 2000 standards are the most demanding, with a view to facilitating engineering of future engines; whereas these reductions will take into account the effect on real emissions of a modification also adopted for the test cycle with a view to better representing emissions after a cold start ('deletion of 40 s');

(13) Whereas Commission Directive  $96/44/EC(^2)$ brought the test conditions of Directive 70/220/EEC into line with those of Council Directive 80/1268/EEC of 16 December 1980 relating to the carbon dioxide emissions and the fuel consumption of motor vehicles (<sup>3</sup>), in particular as far as the relationship between the reference mass of the vehicle and the equivalent inertia which is to be used is concerned; whereas it is now appropriate to align the reference mass definitions of vehicles of Category N<sub>1</sub> Classes I, II and III with those of Directive 96/44/EC;

<sup>(&</sup>lt;sup>1</sup>) OJ L 42, 23.2.1970, p.1. Directive as last amended by Directive 96/27/EC of the European Parliament and of the Council (OJ L 169, 8.7.1996, p. 1).

<sup>(&</sup>lt;sup>2</sup>) OJ L 210, 20.8.1996, p. 25.

 <sup>(&</sup>lt;sup>3</sup>) OJ L 375, 31.12.1980, p. 36. Directive as last amended by Commission Directive 93/116/EC (OJ L 329, 30.12.1993, p. 39).

(14) Whereas new provisions for on-board diagnostics (OBD) should be introduced with a view to permitting an immediate detection of failure of anti-pollution vehicle equipment and thus allowing a significant upgrading of the maintenance of initial emissions performance on in-service vehicles through periodic or kerbside control; whereas, however, OBD are at a less developed stage for diesel vehicles and cannot be fitted on all such vehicles before 2005; whereas installing an on-board measurement system (OBM) or other systems to detect any faults by measuring individual pollutants emitted shall be permissible provided that the OBD system integrity is maintained: whereas in order for the Member States to ensure that vehicle owners meet their obligation to repair faults once they have been indicated, the distance travelled since the fault is indicated shall be recorded; whereas on-board diagnostics systems must offer unrestricted and standardised access; whereas motor vehicle manufacturers must provide the information required for the diagnosis, servicing or repair of the vehicle; whereas such access and such information are required to ensure that vehicles may be inspected, serviced and repaired without hindrance throughout the European Union, and that competition in the market for vehicle parts and repairs is not distorted to the disadvantage of part manufacturers, independent vehicle-part wholesalers, independent repair garages and consumers; whereas manufacturers of spare or retrofit parts will be obliged to make the parts they manufacture compatible with the on-board diagnostic system concerned with a view to fault-free operation assuring the user against malfunctions;

(15) Whereas the Type IV test which makes it possible to determine the evaporative emissions from vehicles with positive-ignition engines can be improved better to represent real evaporative emissions as well as the status of measuring techniques;

(16) Whereas to adapt the behaviour of the exhaust-emission control systems of vehicles with positive-ignition engines to the actual requirements of practice, a new test should be introduced to measure emissions at low temperatures;

- (17) Whereas the characteristics of the reference fuels used for emission testing should reflect the evolution of the market fuel specifications to be available following legislation on the quality of petrol and diesel fuels;
- (18) Whereas a new method for checking conformity of production on in-service vehicles has been identified as a cost-effective accompanying measure, and is included in the emissions Directive with the objective of implementation in the year 2001;
- (19) Whereas the circulation of obsolete vehicles, which causes many times more pollution than vehicles now being marketed, is an important source of road transport pollution; whereas measures to promote the faster replacement of existing vehicles with vehicles having a lower environmental impact should be investigated;
- (20) Whereas Member States should be allowed, by means of tax incentives, to expedite the placing on the market of vehicles which satisfy the requirements adopted at Community level, such incentives having to comply with the provisions of the Treaty and satisfy certain conditions intended to avoid distortions of the internal market; whereas this Directive does not affect the Member States' right to include emissions of pollutants and other substances in the basis for calculating road traffic taxes on motor vehicles;
- (21) Whereas with a view to the harmonious development of the internal market and the protection of consumer interests, a binding long-term approach is required; whereas it is therefore necessary to establish a two-stage approach with mandatory limit values to be applied from the years 2000 and 2005 which can be used for the purpose of granting tax incentives to encourage the early introduction of vehicles containing the most advanced anti-pollution equipment;
- (22) Whereas the Commission will closely monitor technological developments in emission control and, where appropriate, will propose the adaptation of this Directive; whereas the Commission is carrying out research projects to deal with outstanding questions, the findings of which will be incorporated in a proposal for future legislation after the year 2005;

- (23) Whereas Member States may take measures to encourage the retrofitting of older vehicles with emission control devices and components;
- (24) Whereas Member States may take measures to encourage faster progress towards replacing existing vehicles with low-emission vehicles;
- (25) Whereas Article 5 of Directive 70/220/EEC lays down that the amendments which are necessary to adapt the requirements of the Annexes to technical progress shall be adopted in accordance with the procedure laid down in Article 13 of Directive 70/156/EEC; whereas in the meantime several other Annexes have been added to the Directive and it is essential that all Annexes to Directive 70/220/EEC can be adapted to technical progress in accordance with the said procedure;
- (26) Whereas is *modus vivendi* between the European Parliament, the Council and the Commission concerning the implementing measures for acts adopted in accordance with the procedure laid down in Article 189b of the Treaty was concluded on 20 December 1994 (<sup>1</sup>); whereas this *modus vivendi* applies *inter alia* to measures taken in accordance with Article 13 of Directive 70/156/EEC;
- (27) Whereas Directive 70/220/EEC should be amended accordingly,

#### HAVE ADOPTED THIS DIRECTIVE:

## Article 1

Directive 70/220/EEC is hereby amended as follows:

- 1. In Article 5, 'Annexes I to VII' shall be replaced by 'Annexes I to XI';
- 2. The Annexes are hereby amended in accordance with the Annex to this Directive.

# Article 2

1. Subject to the provisions of Article 7, with effect as from nine months after this Directive enters into force no Member State may, on grounds relating to air pollution by emissions from motor vehicles:

- refuse to grant EC type-approval pursuant to Article 4(1) of Directive 70/156/EEC, or
- refuse to grant national type-approval, or
- (<sup>1</sup>) OJ C 102, 4.4.1996, p. 1.

 prohibit the registration, sale or entry into service of vehicles, pursuant to Article 7 of Directive 70/156/EEC,

if the vehicles comply with the requirements of Directive 70/220/EEC, as amended by this Directive.

2. Subject to the provisions of Article 7, with effect from 1 January 2000 for vehicles in category M as defined in Annex II, Section A, to Directive 70/156/EEC – except vehicles the maximum mass of which exceeds 2 500 kg –, for vehicles in Category N<sub>1</sub> Class I and, with effect from 1 January 2001, for vehicles in Category N<sub>1</sub> Classes II and III as defined in the table in Section 5.3.1.4 of Annex I to Directive 70/220/EEC, and for vehicles in category M the maximum mass of which exceeds 2 500 kg, Member States may no longer grant:

- EC type-approval pursuant to Article 4(1) of Directive 70/156/EEC, or
- national type-approval, except where the provisions of Article 8(2) of Directive 70/156/EEC are invoked,

for a new vehicle type on grounds relating to air pollution by emissions if it fails to comply with the provisions of Directive 70/220/EEC, as amended by this Directive. For the Type I test the limit values set out in row A of the table in section 5.3.1.4 of Annex I to Directive 70/220/EEC are to be used.

3. With effect from 1 January 2001 for vehicles in category M – except vehicles the maximum mass of which exceeds 2 500 kg –, for vehicles in Category N<sub>1</sub> Class I and, with effect from 1 January 2002, for vehicles in Category N<sub>1</sub> Classes II and III as defined in the table in Section 5.3.1.4 of Annex I to Directive 70/220/EEC, and for vehicles in category M the maximum mass of which exceeds 2 500 kg, Member States shall:

- consider certificates of conformity which accompany new vehicles pursuant to Directive 70/156/EEC as no longer valid for the purpose of Article 7(1) of that Directive, and
- refuse the registration, sale or entry into service of new vehicles which are not accompanied by a valid certificate of conformity pursuant to Directive 70/156/EEC, except where the provisions of Article 8(2) of Directive 70/156/EEC are invoked,

on grounds relating to air pollution by emissions, if the vehicles fail to comply with the provisions of Directive 70/220/EEC, as amended by this Directive.

For the Type I test the limit values set out in row A of the table in section 5.3.1.4 of Annex I to Directive 70/220/EEC are to be used.

4. Subject to the provisions of Article 7, with effect from 1 January 2005 for vehicles in Category M as defined in Annex II, Section A, to Directive 70/156/EEC – except vehicles the maximum mass of which exceeds 2 500 kg –, for vehicles in Category N<sub>1</sub> Class I and, with effect from 1 January 2006, for vehicles in Category N<sub>1</sub>, Classes II and III as defined in the table in Section 5.3.1.4 of Annex I to Directive 70/220/EEC, and for vehicles in category M whose maximum mass exceeds 2 500 kg, Member States may no longer grant:

- EC type-approval pursuant to Article 4(1) of Directive 70/156/EEC, or
- national type-approval except where the provisions of Article 8(2) of Directive 70/156/EEC are invoked,

for a new type of vehicle on grounds relating to air pollution by emissions if it fails to comply with the provisions of Directive 70/220/EEC, as amended by this Directive.

For the Type I test the limit values set out in row B of the table in Section 5.3.1.4 of Annex I to Directive 70/220/EEC are to be used.

5. With effect from 1 January 2006 for vehicles in category M – except vehicles the maximum mass of which exceeds 2 500 kg –, for vehicles in Category N<sub>1</sub> Class I, and, with effect from 1 January 2007, for vehicles in Category N<sub>1</sub> Classes II and III, as defined in the table in Section 5.3.1.4 of Annex I to Directive 70/220/EEC, and for vehicles in category M whose maximum mass exceeds 2 500 kg, Member States shall:

- consider certificates of conformity which accompany new vehicles pursuant to Directive 70/156/EEC as no longer valid for the purpose of Article 7(1) of that Directive, and
- refuse the registration, sale or entry into service of new vehicles which are not accompanied by a valid certificate of conformity pursuant to Directive 70/156/EEC, except where the provisions of Article 8(2) of Directive are invoked,

on grounds relating to air pollution by emissions, if the vehicles fail to comply with the provisions of Directive 70/220/EEC, as amended by this Directive.

For the Type I test the limit values set out in row B of the table in Section 5.3.1.4 of Annex I to Directive 70/220/EEC are to be used.

6. Until 1 January 2003, vehicles in Category  $M_1$ , fitted with compression ignition engines the maximum mass of which exceeds 2 000 kg and which are

- designed to carry more than six occupants including the driver, or
- off-road vehicles as defined in Annex II to Directive 70/156/EEC

shall be considered, for the purposes of paragraphs 2 and 3, as vehicles in Category  $N_1$ .

- 7. Member States shall:
- consider as no longer valid the certificates of conformity for vehicles approved in accordance with footnote 1, as amended by footnotes 2 and 3, to the table in Section 5.3.1.4 of Annex I to Directive 70/220/EEC as inserted by Directive 96/69/EC, and
- refuse the registration, sale or entry into service of new vehicles:
  - (a) with effect from 1 January 2001, for vehicles in Category  $M_1$  and in Category  $N_1$ , Class I, except vehicles designed to carry more than six occupants including the driver and vehicles the maximum mass of which exceeds 2 500 kg, and
  - b) with effect from 1 January 2002, for vehicles in Category N<sub>1</sub>, Classes II and III, vehicles designed to carry more than six occupants including the driver and vehicles the maximum mass of which exceeds 2 500 kg.

8. Until the dates referred to in paragraphs 2 and 3 type-approval may be granted and conformity-of-production verifications carried out in accordance with Directive 70/220/EEC as amended by Directive 96/69/EC.

## Article 3

1. Not later than 31 December 1999, the Commission shall submit a proposal to the European Parliament and

to the Council confirming or complementing this Directive. The measures contained in the proposal shall take effect from 1 January 2005. The proposal shall contain:

- Category N<sub>1</sub>, Classes II and III limit values for cold start in low temperature ambient air (266 K) (- 7° C),
- Community provisions for improved roadworthiness testing,
- $-\,$  the threshold limit values for OBD for 2005/6 for  $M_1\,$  and  $N_1$  vehicles,
- examination of Type V testing, including the possibility of abolishing it.

2. After 31 December 1999 the Commission shall submit further proposals for legislation to come into force after 2005 which consider:

- modification to the durability requirements, including extending the durability test,
- fuel quality standards including in particular in the light of vehicle technology,
- the contribution of possible measures, including those relating to fuels and vehicles, to the attainment of longer term Community objectives on air quality, taking into account technological developments and the results of new air pollution related research including effects of particulate matter on human health,
- the potential and feasibility of local measures to reduce vehicle emissions; in this context the contribution of transport and other policy measures such as traffic management, urban public transport, enhanced inspection and maintenance and vehicle scrappage schemes should be evaluated,
- the particular situation of captive fleets and the potential for emission reductions related to the use by such fleets of fuels with very stringent environmental specifications,
- the potential emission reductions to be gained from fixing the environmental specifications of fuels to be used in agricultural tractors as covered by Directive 74/150/EEC and in internal combustion engines to be installed in non-road mobile machinery as covered by Directive 97/68/EC,
- requirements for the operation of an on-board measurement system (OBM).

3. All proposals shall take into account the following background considerations:

- evaluation of the impact of the provisions of this Directive in terms of their contribution to air quality, examination of technical feasibility and cost-effectiveness including an evaluation of the benefits and availability of enhanced technology,
- compatibility with the attainment of other Community objectives, such as regarding the attainment of air quality objectives and other related objectives such as acidification and eutrophication and the reduction of greenhouse gas emissions,
- noxious pollutant emissions in the Community from transport and non-transport sources and an estimate of the contribution that existing and pending and potential emission reduction measures from all sources could make towards improving air quality,
- emissions from direct-injection petrol engines including particulate emissions,
- developments in exhaust purification at full load,
- development of alternative fuels and new propulsion technologies,
- progress towards the industrial availability of key after-treatment systems such as DeNOx catalysts and traps and the technical feasibility of achieving the implementation date for diesel engines,
- improvements in the test procedures for small particulates,
- refinery technologies and the supply situation and qualities of crude oil available to the Community,
- the contribution that selective and differentiated fiscal measures could make to reducing vehicle emissions without any negative impact on the functioning of the internal market, taking into account the effects of revenue losses on neighbouring countries.

# Article 4

1. By 1 January 2000, the Commission shall submit a report to the European Parliament and the Council on the drawing up of a standard electronic format for repair information taking account of relevant international standards.

By 30 June 2002 the Commission shall submit a report to the European Parliament and the Council on the development of on-board diagnostics (OBD) giving its opinion on the need for an extension of the OBD procedure and on requirements for the operation of an on-board measurement system (OBM). On the basis of the report, the Commission will submit a proposal for measures to enter into force no later than 1 January 2005 to include the technical specifications and corresponding annexes in order to provide for the type approval of OBM systems ensuring at least equivalent levels of monitoring to the OBD system and which shall be compatible with these systems.

The Commission shall submit a report to the European Parliament and the Council on the extension of OBD to cover other electronic vehicle control systems relating to active and passive safety, *inter alia* in a manner which is compatible with emission control systems.

2. By 1 January 2001 the Commission shall take appropriate measures to ensure that replacement or retro-fitted components can be brought to the market. Such measures shall include suitable approval procedures for replacement parts to be defined as soon as possible for those emission control components that are critical to the correct functioning of OBD systems.

3. By 30 June 2000 the Commission shall take appropriate measures to ensue that the development of replacement or retro-fit components which are critical to the correct functioning of the OBD system is not restricted by the unavailability of pertinent information, unless that information is covered by intellectual property rights or constitutes specific know-how of the manufacturers or the OEM (Original Equipment Manufacturers) suppliers: in this case the necessary technical information shall not be improperly withheld.

4. In addition the Commission shall submit, by 30 June 2000, appropriate proposals to ensure that spare and retrofit parts are compatible *inter alia* with the specifications of the appropriate on-board diagnostic system, so that repair, replacement and fault-free operation are possible. The type-approval procedure laid down in the Annex to this Directive shall serve as a basis for this.

# Article 5

Member States may make provision for tax incentives only in respect of motor vehicles in series production which comply with Directive 70/220/EEC, as amended by this Directive. Such incentives shall comply with the provisions of the Treaty and satisfy the following conditions:

- they shall apply to all new series-production vehicles offered for sale on the market of a Member State which comply in advance with the mandatory limit values set out in row A of the table in section 5.3.1.4 of Annex I to Directive 70/220/EEC, as amended by this Directive, and thereafter as from 1 January 2000 for vehicles in Category M<sub>1</sub> and Category N<sub>1</sub>, Class I, and, with effect from 1 January 2001, for vehicles in Category N<sub>1</sub>, Classes II and III, which comply with the limit values set out in row B of the same table,
- they shall be terminated with effect from the application of the emission limit values laid down in Article 2(3) for new motor vehicles, or with effect from the dates laid down in Article 2(4),
- for each type of motor vehicle, they shall not exceed the additional cost of the technical solutions introduced to ensure compliance with the values set in Article 2(3) or Article 2(5) and of their installation on the vehicle.

The Commission shall be informed in sufficient time of plans to institute or change the incentives referred to in the first subparagraph, so that it can submit its observations.

Member States may *inter alia* introduce tax or financial incentives for the re-equipment of in-use vehicles to meet the values laid down in this Directive or previous amendments to Directive 70/220/EEC, and for laying up vehicles which do not comply.

# Article 6

Rules for a type-approval for vehicles with alternative propulsion systems and vehicles using alternative fuels shall be further defined as appropriate.

# Article 7

This Directive shall be brought into effect at the same time as, and in accordance with the same timetable for, the introduction of measures specified in Directive 98/70/EC (<sup>1</sup>).

# Article 8

1. Member States shall adopt and publish the laws, regulations and administrative provisions necessary to comply with this Directive with effect as from nine months after this Directive enters into force. They shall forthwith inform the Commission thereof.

<sup>(1)</sup> See page 58 of this Official Journal.

When Member States adopt these measures, they shall contain a reference to this Directive or shall be accompanied by such reference on the occasion of their official publication. The methods of making such a reference shall be laid down by Member States.

2. Member States shall communicate to the Commission the texts of the main provisions of national law which they adopt in the field covered by this Directive.

# Article 9

This Directive shall enter into force on the day of its publication in the Official Journal of the European Communities.

Article 10

This Directive is addressed to the Member States.

Done at Luxembourg, 13 October 1998

For the European ParliamentFor the CouncilThe PresidentThe PresidentJ. M. GIL-ROBLESC. EINEM

# ANNEX

# AMENDMENTS TO THE ANNEXES TO DIRECTIVE 70/220/EEC

1. The list of Annexes inserted between the Articles and Annex I shall read as follows:

#### 'LIST OF ANNEXES

- ANNEX I: SCOPE, DEFINITIONS, APPLICATION FOR EC TYPE-APPROVAL, GRANTING OF EC TYPE-APPROVAL, REQUIREMENTS AND TESTS, EXTENSION OF EC TYPE-APPROVAL, CONFORMITY OF PRODUCTION AND IN-SERVICE VEHICLES, ON-BOARD DIAGNOSTIC (OBD) SYSTEMS
  - Appendix 1: Verification of production conformity (1st statistical method)
  - Appendix 2: Verification of production conformity (2nd statistical method)
  - Appendix 3: In-service conformity check
  - Appendix 4: Statistical procedure for in-service conformity testing
- ANNEX II: INFORMATION DOCUMENT
  - Appendix: Information on text conditions
- ANNEX III: TYPE I TEST (verifying the average tailpipe emissions after a cold start)
  - Appendix 1: Operating cycle used for the type I test
  - Appendix 2: Chassis dynamometer
  - Appendix 3: Measurement method on the road-simulation on a chassis dynamometer
  - Appendix 4: Verification of inertias other than mechanical
  - Appendix 5: Description of tailpipe emission-sampling systems
  - Appendix 6: Method of calibrating the equipment
  - Appendix 7: Total system verification
  - Appendix 8: Calculation of the emission of pollutants
- ANNEX IV: TYPE II TEST (carbon monoxide emission test at idling speed)
- ANNEX V: TYPE III TEST (verifying emissions of crankcase gases)
- ANNEX VI: TYPE IV TEST (determination of evaporative emissions from vehicles with positive-ignition engines) *Appendix 1:* Calibration frequency and methods *Appendix 2:* Diurnal ambient temperature profile for the diurnal emission test
- ANNEX VII: TYPE VI TEST: Verifying the average low ambient temperature carbon monoxide and hydrocarbon tailpipe emissions after a cold start
- ANNEX VIII: TYPE V TEST (ageing test for verifying the durability of anti-pollution devices)
- ANNEX IX: SPECIFICATIONS OF REFERENCE FUELS
- ANNEX X: MODEL EC TYPE-APPROVAL CERTIFICATE

Appendix: Addendum to EC information document

- ANNEX XI: ON-BOARD-DIAGNOSTICS (OBD) FOR MOTOR VEHICLES
  - Appendix 1: Functional aspects of OBD systems
  - Appendix 2: Essential characteristics of the vehicle family'

#### ANNEX I

2. The heading reads as follows:

'SCOPE, DEFINITIONS, APPLICATION FOR EC TYPE-APPROVAL, GRANTING OF EC TYPE-APPROVAL, REQUIREMENTS AND TESTS, EXTENSION OF EC TYPE-APPROVAL, CONFORMITY OF PRODUCTION AND IN-SERVICE VEHICLES, ON-BOARD DIAGNOSTIC (OBD) SYSTEMS'.

3. Section 1:

The first sentence reads as follows:

EN

'This Directive applies to

 tailpipe emissions at normal and low ambient temperature, evaporative emissions, emissions of crankcase gases, the durability of anti-pollution devices and on-board diagnostic (OBD) systems of motor vehicles equipped with positive-ignition engines,

and

- tailpipe emissions, the durability of anti-pollution devices and on-board diagnostic (OBD) systems of vehicles of category  $M_1$  and  $N_1$  (<sup>1</sup>), equipped with compression-ignition engines,

covered by Article 1 of Directive 70/220/EEC in the version of Directive 83/351/EEC, with the exception of those vehicles of categories N<sub>1</sub> for which type-approval has been granted pursuant to Directive 88/77/EEC (<sup>2</sup>).'

- 4. New sections 2.13, 2.14, 2.15 and 2.16 are added to read as follows:
  - '2.13. 'OBD' an on-board diagnostic system for emission control which has the capability of identifying the likely area of malfunction by means of fault codes stored in computer memory.
  - 2.14. 'In-service test' means the test and evaluation of conformity conducted in accordance with section 7.1.7 of this Annex.
  - 2.15. 'Properly maintained and used' means, for the purpose of a test vehicle, that such a vehicle satisfies the criteria for acceptance of a selected vehicle laid down in section 2 of Appendix 3 to this Annex.
  - 2.16. "Defeat device" means any element of design which senses temperature, vehicle speed, engine RPM, transmission gear, manifold vacuum or any other parameter for the purpose of activating, modulating, delaying or deactivating the operation of any part of the emission control system, that reduces the effectiveness of the emission control system under conditions which may reasonably be expected to be encountered in normal vehicle operation and use. Such an element of design may not be considered a defeat device if:
    - I. the need for the device is justified in terms of protecting the engine against damage or accident and for safe operation of the vehicle, or
    - II. the device does not function beyond the requirements of engine starting, or
    - III. conditions are substantially included in the Type I or Type VI test procedures.'
- 5. Sections 3 to 3.2.1 read as follows:

# '3. APPLICATION FOR EC TYPE-APPROVAL

3.1. The application for EC type-approval pursuant to Article 3 (4) of Directive 70/156/EEC of a vehicle type with regard to its tailpipe emissions, evaporative emissions, durability of anti-pollution devices as well as to its on-board diagnostic (OBD) system must be submitted by the vehicle manufacturer.

Should the application concern an on-board diagnostic (OBD) system the procedure described in Annex XI, section 3 must be followed.

- 3.1.1. Should the application concern an on-board diagnostic (OBD) system, it must be accompanied by the additional information required in section 3.2.12.2.8 of Annex II together with:
- 3.1.1.1. a declaration by the manufacturer of:

<sup>(1)</sup> As defined in Part A of Annex II to Directive 70/156/EEC.

<sup>(&</sup>lt;sup>2</sup>) OJ L 36, 9.2.1998, p. 33.

L 350/12	EN	Official Journal of the European Communities	28.12.98
3.1.1.1.1.	firing events	f vehicles equipped with positive-ignition engines, the percentage of misfires of that would result in emissions exceeding the limits given in section 3.3. f misfire had been present from the start of a type I test as described in section	2 of Annex XI if that
3.1.1.1.2.		f vehicles equipped with positive-ignition engines, the percentage of misfires of that could lead to an exhaust catalyst, or catalysts, overheating prior	
3.1.1.2.	listing of all i	ten information fully describing the functional operation characteristics of the G relevant parts of the vehicle's emission control system, i. e. sensors, actuators are y the OBD system;	
3.1.1.3.	a description of the vehicle	of the malfunction indicator (MI) used by the OBD system to signal the presete;	nce of a fault to a driver
3.1.1.4.	the manufac control comp	turer must describe provisions taken to prevent tampering with and modif puter;	ication of the emission
3.1.1.5.	when approp	priate, copies of other type-approvals with the relevant data to enable extensi	ons of approvals;
3.1.1.6.	if applicable,	the particulars of the vehicle family as referred to in Annex XI, Appendix 2	
3.1.2.	with the OBI test. If the tee family descri	described in section 3 of Annex XI, a vehicle representative of the vehicle type D system to be approved must be submitted to the technical service responsib chnical service determines that the submitted vehicle does not fully represent th bed in Annex XI, Appendix 2, an alternative and if necessary an additional ve coordance with section 3 of Annex XI.	le for the type-approval ne vehicle type or vehicle
3.2.		the information document relating to tailpipe emissions, evaporative emissi gnostic (OBD) system is given in Annex II.	ons, durability and the
3.2.1.		opriate, copies of other type-approvals with the relevant data to enable exte t of deterioration factors must be submitted.'	ension of approvals and
6. Sections 4	to 4.2 read as fol	lows:	
<b>'</b> 4.	GRANTING	OF EC TYPE-APPROVAL	
4.1.	If the releva 70/156/EEC.	nt requirements are satisfied, EC type-approval is granted pursuant to Ar	ticle 4 (3) of Directive
4.2.		he EC type-approval certificate relating to tailpipe emissions, evaporative emissions (OBD) system is given in Annex X.'	sions, durability and the
7 6 5			

7. Section 5:

The note is replaced by the following text:

'Note:

As an alternative to the requirements of this section, vehicle manufacturers whose world-wide annual production is less than 10 000 units may obtain EC type-approval on the basis of the corresponding technical requirements in:

- the California Code of Regulations, Title 13, Sections 1960.1 (f) (2) or (g) (1) and (g) (2), 1960.1 (p) applicable to 1996 and later model year vehicles, 1968.1, 1976 and 1975, applicable to 1995 and later model year light-duty vehicles, published by Barclay's Publishing.

The type-approval authority must inform the Commission of the circumstances of each approval granted under this provision.'

8. Section 5.1.1:

The second paragraph is replaced by the following:

'The technical measures taken by the manufacturer must be such as to unsure that the tailpipe and evaporative emissions are effectively limited, pursuant to this Directive, throughout the normal life of the vehicle and under normal conditions of use. This will include the security of those hoses and their joints and connections, used within the emission control systems, which must be so constructed as to conform with the original design intent.

For tailpipe emissions, these provisions are deemed to be met if the provisions of sections 5.3.1.4 (type-approval) and section 7 (conformity of production and in-service vehicles) respectively are complied with.

For evaporative emissions, these provisions are deemed to be met if the provisions of section 5.3.4 (type-approval) and section 7 (conformity of production) are complied with.'

The former third and fourth paragraphs are deleted and replaced by a new paragraph reading as follows:

'The use of a defeat device is prohibited.'.

- 9. A new section 5.1.3 is added to read as follows:
  - '5.1.3. Provision must be made to prevent excess evaporative emissions and fuel spillage caused by a missing fuel filler cap. This may be achieved by using one of the following:
    - an automatically opening and closing, non-removable fuel filler cap,
    - design features which avoid excess evaporative emissions in the case of a missing fuel filler cap,
    - any other provision which has the same effect. Examples may include, but are not limited to, a tethered filler cap, a chained filler cap ore one utilizing the same locking key for the filler cap as for the vehicle's ignition. In this case the key must be removable from the filler cap only in the locked condition.'

10. Figure I.5.2 is replaced by the following new figure:

# 'Figure I.5.2

Different routes for type-approval and extensions

Type-approval test	Positive-ignition engined vehicles of categories M and N	Compression-ignition engined vehicles of categories $M_1$ and $N_1$
Type I	Yes (maximum mass $\leq$ 3,5 t)	Yes (maximum mass $\leq$ 3,5 t)
Type II	Yes	_
Type III	Yes	_
Type IV	Yes (maximum mass $\leq 3,5 t$ )	_
Type V	Yes (maximum mass $\leq 3,5$ t)	Yes (maximum mass $\leq 3,5 t$ )
Type VI	Yes (vehicles in Category $M_1$ and Category $N_1$ , Class 1 ( <sup>1</sup> )	_
Extension	Section 6	<ul> <li>Section 6</li> <li>M<sub>2</sub> and N<sub>2</sub> with reference mass no more than 2 840 kg (<sup>2</sup>)</li> </ul>
On-board diagnostics	Yes in accordance with section 8.1	Yes in accordance with section 8.2 and 8.3

(1) The Commission will as soon as possible, but not later than 31 December 1999, propose value limits for Classes II and III, in accordance with the The Commission will as soon as possible out not have been used of the procedure laid down in Article 13 of Directive 70/156/EEC. These value limits shall be applied no later than 2003. The Commission will study further the question of extending the type-approval test to vehicles in Categories  $M_2$  and  $N_2$  with a reference mass not

(2)exceeding 2 840 kg and put forward proposals no later than 2004 in accordance with the procedure laid down in Article 13 of Directive 70/156/EEC, for measures to be applied in 2005."

11. Section 5.1:

New section 5.1.4 is added, as follows:

- '5.1.4. Provisions for electronic system security
- 5.1.4.1. Any vehicle with an emission control computer must include features to deter modification, except as authorised by the manufacturer. The manufacturer shall authorise modifications if these modifications are necessary for the diagnosis, servicing, inspection, retrofitting or repair of the vehicle. Any reprogrammable computer codes or operating parameters must be resistant to tampering and the computer and any related maintenance instructions must conform to the provisions in ISO DIS 15031-7. Any removable calibration memory chips must be potted, encased in a sealed container or protected by electronic algorithms and must not be changeable without the use of specialized tools and procedures.
- 5.1.4.2. Computer-coded engine operating parameters must not be changeable without the use of specialized tools and procedures (e. g. soldered or potted computer components or sealed (or soldered) computer enclosures).
- 5.1.4.3. In the case of mechanical fuel-injection pumps fitted to compression-ignition engines, manufacturers must take adequate steps to protect the maximum fuel delivery setting from tampering while a vehicle is in service.
- 5.1.4.4. Manufacturers may apply to the approval authority for an exemption to one of these requirements for those vehicles which are unlikely to require protection. The criteria that the approval authority will evaluate in considering an exemption will include, but are not limited to, the current availability of performance chips, the high-performance capability of the vehicle and the projected sales volume of the vehicle.
- 5.1.4.5. Manufacturers using programmable computer code systems (e. g. Electrical Erasable Programmable Read-Only Memory, EEPROM) must deter unauthorized reprogramming. Manufacturers must include enhanced tamperprotection strategies including data encryption using methods to secure the encryption algorithm and write protect features requiring electronic access to an off-site computer maintained by the manufacturer. Comparable methods may be considered by the authority if they give the same level of protection.'
- 12. Sections 5.2.1 and 5.2.3 are replaced by the following:
  - '5.2.1. Positive-ignition engined vehicles must be subject to the following tests:
    - Type I (verifying the average tailpipe emissions after a cold start),
    - Type II (carbon monoxide emission at idling speed),
    - Type III (emission of crankcase gases),
    - Type IV (evaporation emissions),
    - Type V (durability of anti-pollution control devices),
    - Type VI (verifying the average low ambient temperature carbon monoxide and hydrocarbon tailpipe emissions after a cold start,
    - OBD-test.'
  - '5.2.3. Compression-ignition engined vehicles must be subject to the following tests:
    - Type I (verifying the average tailpipe emissions after a cold start)
    - Type V (durability of anti-pollution control devices)
    - and, where applicable, OBD test.'

## 13. Section 5.3.1.4:

- After the first paragraph a new table is inserted to read as follows:

				Limit values								
		'Reference mass (RW) (kg)	(RW) (CO) (I		Mass of hydrocarbons (HC) Mass of oxides of nitrogen (NO <sub>x</sub> )		Combined mass of hydrocarbons and oxides of nitrogen (HC + NO <sub>x</sub> )		Mass of particu- lates ( <sup>1</sup> ) (PM)			
				$\begin{array}{c c} L_1 & L_2 & L_3 \\ (g/km) & (g/km) & (g/km) \end{array}$			+ L <sub>3</sub> cm)	L <sub>4</sub> (g/km)				
Catego	ory	Class		Petrol	Diesel	Petrol	Diesel	Petrol	Diesel	Petrol	Diesel	Diesel
A (2000)	M ( <sup>2</sup> )	_	all	2,3	0,64	0,20	_	0,15	0,50	_	0,56	0,05
	N1 (3)	Ι	$RW \le 1305$	2,3	0,64	0,20	_	0,15	0,50	_	0,56	0,05
		II	$1305 < RW \le 1760$	4,17	0,80	0,25	_	0,18	0,65		0,72	0,07
		III	1760 < RW	5,22	0,95	0,29	_	0,21	0,78	_	0,86	0,10
B (2005)	M ( <sup>2</sup> )	_	all	1,0	0,50	0,10	_	0,08	0,25		0,30	0,025
	N1 (3)	Ι	$RW \le 1305$	1,0	0,50	0,10	_	0,08	0,25	—	0,30	0,025
		II	$1305 < RW \le 1760$	1,81	0,63	0,13	—	0,10	0,33		0,39	0,04
		III	1760 < RW	2,27	0,74	0,16	_	0,11	0,39	_	0,46	0,06

(1) For compression ignition engines.

(2) Except vehicles the maximum mass of which exceeds 2 500 kg.
 (3) And those Category M vehicles which are specified in note 2."

#### 14. A new section 5.3.5 is added as follows:

- <sup>(5.3.5. (1)</sup> Type VI test (verifying the average low ambient temperature carbon monoxide and hydrocarbon tailpipe emissions after a cold start).
- 5.3.5.1. This test must be carried out on all  $M_1$  and  $N_1$  Class I (<sup>2</sup>) vehicles equipped with a positive-ignition engine, except vehicles designed to carry more than six occupants and vehicles whose maximum mass exceeds 2 500 kg.
- 5.3.5.1.1. The vehicle is placed on a chassis dynamometer equipped with a means of load an inertia simulation.
- 5.3.5.1.2. The test consists of the four elementary urban driving cycles of part one of the Type I test. The Part One test is described in Annex III, Appendix 1 and illustrated in figures III.1.1 and III.1.2 of the Appendix. The low ambient temperature test lasting a total of 780 seconds must be carried out without interruption and start at engine cranking.
- 5.3.5.1.3. The low ambient temperature test must be carried out at an ambient test temperature of 266 °K (-7 °C). Before the test is carried out the test vehicles must be conditioned in a uniform manner to ensure that the test results may be reproducible. The conditioning and other test procedures are carried out as described in Annex VII.
- 5.3.5.1.4. During the test the exhaust gases are diluted and a proportional sample collected. The exhaust gases of the vehicle tested are diluted, sampled and analysed, following the procedure described in Annex VII, and the total volume of the diluted exhaust is measured. The diluted exhaust gases are analysed for carbon monoxide and hydrocarbons.

<sup>(1)</sup> This section is applicable to new types from 1 January 2002.

<sup>(&</sup>lt;sup>2</sup>) The Commission will, as soon as possible, but not later than 31 December 1999, propose limit values for Classes II and III, in accordance with the procedure laid down in Article 13 of Directive 70/156/EEC. These limit values shall be applied no later than 2003.

5.3.5.2. Subject to the requirements in 5.3.5.2.2 and 5.3.5.3 the test must be performed three times. The resulting mass of carbon monoxide and hydrocarbon emission must be less than the limits shown in the table below:

Test temperature	Carbon monoxide L <sub>1</sub> (g/km)	Hydrocarbons L <sub>2</sub> (g/km)	
266 °K (- 7 °C)	15	1,8	

- 5.3.5.2.1. Notwithstanding the requirements of 5.3.5.2, for each pollutant, not more than one of the three results obtained may exceed the limit prescribed by not more than 10 %, provided the arithmetical mean value of the three results is below the prescribed limit. Where the prescribed limits are exceeded for more than one pollutant it is immaterial whether this occurs in the same test or in different tests.
- 5.3.5.2.2. The number of tests prescribed in 5.3.5.2 may, at the request of the manufacturer, be increased to 10 provided that the arithmetical mean of the first three results falls between 100 % to 110 % of the limit. In this case, the requirement after testing is only that the arithmetical mean of all 10 results must be less than the limit value.
- 5.3.5.3. The number of tests prescribed in 5.3.5.2 may be reduced according to 5.3.5.3.1 and 5.3.5.3.2.
- 5.3.5.3.1. Only one test is performed if the result obtained for each pollutant of the first test is less than or equal to 0,70 L.
- 5.3.5.3.2. If the requirement of 5.3.5.3.1 is not satisfied, only two tests are performed if for each pollutant the result of the first test is less than or equal to 0,85 L and the sum of the first two results is less than or equal to 1,70 L and the result of the second test is less than or equal to L.

 $(V_1 \le 0.85 \text{ L and } V_1 + V_2 \le 1.70 \text{ L and } V_2 \le L)$ .

15. The former section 5.3.5 is renumbered as 5.3.6 and 5.3.6.3 is amended as follows:

Encine Category		Deterioration factors					
'Engine Category	СО	HC	NO <sub>x</sub>	HC + NO <sub>x</sub> $(^1)$	Particulates		
Positive-ignition engines	1,2	1,2	1,2	_	_		
Compression-ignition engines	1,1	_	1,0	1,0	1,2		

<sup>(1)</sup> For compression-ignition engined vehicles.

5.3.6.3. Deterioration factors are determined using either the procedure in 5.3.6.1 or using the values in the table in 5.3.6.2. The deterioration factors are used to establish compliance with the requirements of 5.3.1.4.'

#### 16. Insert new section 5.3.7:

'5.3.7.

5.3.7.1. This requirement applies to all vehicles powered by a positive-ignition engine for which EC type-approval is sought

in accordance with this Directive.

5.3.7.2. When tested in accordance with Annex IV (type II test) at normal idling speed:

Emissions data required for roadworthiness testing

- the carbon monoxide content by volume of the exhaust gases emitted must be recorded,
- the engine speed during the test must be recorded, including any tolerances.

28.12.98	ENOfficial Journal of the European CommunitiesL 350	/17
5.3.7.3.	When tested at 'high idle' speed (i. e. $> 2\ 000\ \text{min}^{-1}$ ):	
	- the carbon monoxide content by volume of the exhaust gases emitted must be recorded,	
	- the Lambda value (1) must be recorded.	
	- the engine speed during the test must be recorded, including any tolerances.	
5.3.7.4.	The engine oil temperature at the time of the test must be measured and recorded.	
5.3.7.5.	The table in section 1.9 of the Appendix to Annex X must be completed.	
5.3.7.6.	The manufacturer must confirm the accuracy of the Lambda value recorded at the time of type-approval in sect 5.3.7.3 as being representative of typical production vehicles within 24 months of the date of the granting type-approval by the technical service. An assessment must be made on the basis of surveys and studies	g of

#### 17. Section 6.1 is amended as follows:

- '6.1. Tailpipe emission related extension (type I, type II and type VI tests).'
- 18. Sections 6.1.2.1, 6.1.2.2 and 6.1.2.3 are amended as follows:

production vehicles.

- '6.1.2.1. For eeach of the transmission rations used in the type I and type VI tests, ..... (rest unchanged).
- 6.1.2.2. If, for each gear ratio,  $E \le 8$  %, the extension is granted without repeating the type I and type VI tests.
- 6.1.2.3. If, for at least one gear ratio,  $E \le 8$  %, and if, for each gear ratio,  $E \le 13$  %, the type I and type VI tests must be repeated, .... (rest unchanged).'
- 19. A new section 6.4 is added to read as follows:

#### '6.4. On-board diagnostics

- 6.4.1. Approval granted to a vehicle type with respect to the OBD system may be extended to different vehicle types belonging to the same vehicle-OBD family as described in Annex XI, Appendix 2. The engine emission control system must be identical to that of the vehicle already approved and comply with the description of the OBD engine family given in Annex XI, Appendix 2, regardless of the following vehicle characteristics:
  - engine accessories,
  - tyres,
  - equivalent inertia,
  - cooling system,
  - overall gear ratio,
  - transmission type,
  - type of bodywork.'

#### 20. Section 7.1 is amended as follows:

<sup>6</sup>7.1. Measures to ensure the conformity of production must be taken in accordance with the provisions of Article 10 of Directive 70/156/EEC, as last amended by Directive 96/27/EEC (whole vehicle type-approval). That Article entrusts the manufacturer with the responsibility for taking measures to ensure the conformity of production to the type approved. Conformity of production is checked on the basis of the description in the type-approval certificate set out in Annex X to this Directive.

$$\lambda = \frac{[\text{CO}_2] + [\text{CO}_2] + [0_2] + \left(\frac{\text{Hev}}{4} \times \frac{3.5}{3.5 + [\text{CO}]} - \frac{\text{Oev}}{2}\right) \times ([\text{CO}_2] + [\text{CO}])}{\left(1 + \frac{\text{Hev}}{4} - \frac{\text{Oev}}{2}\right) \times ([\text{CO}_2] + [\text{CO}] + \text{K1} \times [\text{HC}])}$$

Where:

[] = Concentration in % vol.

- K1 = Conversion factor for NDIR measurement to FID measurement (provided by manufacturer of measurement equipment)
- Hcv = Atomic ratio of hydrogen to carbon [1,7261]
- Ocv = Atomic ratio of oxygen to carbon [0,0175].

<sup>(1)</sup> The Lambda value must be calculated using the simplified Brettschneider equation as follows:

As a general rule, conformity of production with regard to limitation of tailpipe and evaporative emissions from the vehicle is checked on the basis of the description in the type-approval certificate set out in Annex X and, where necessary, of all or some of the tests of types I, II, III and IV described in section 5.2.

Conformity of in-service vehicles

With reference to type-approvals granted for emissions, these measures must also be appropriate for confirming the functionality of the emission control devices during the normal useful life of the vehicles under normal conditions of use (conformity of in-service vehicles properly maintained and used). For the purpose of this Directive these measures must be checked for a period of up to 5 years of age or 80 000 km, whichever is the sooner, and from 1 January 2005, for a period of up to five years of age or 100 000 km, whichever is the sooner.

7.1.1. Audit of in-service conformity by the type-approval authority is conducted on the basis of any relevant information that the manufacturer has, under procedures similar to those defined in Article 10 (1) and (2), and in Annex 10 (1) and (2) of Directive 70/156/EEC.

An audit of in-service conformity will be conducted by the type-approval authority on the basis of information supplied by the manufacturer. Such information must include:

- relevant surveillance test data obtained in accordance with applicable requirements and test procedures, together with full information for each tested vehicle such as vehicle status, use history, service conditions and other relevant factors;
- relevant information on service and repair measures,
- other relevant tests and observations recorded by the manufacturer, including especially records of indications from the OBD system. <sup>(1)</sup>
- 7.1.2. The information gathered by the manufacturer must be sufficiently comprehensive to ensure that in-service performance can be assessed for normal conditions of use as defined in 7.1, and in a way representative of the manufacturer's geographic market penetration.' (<sup>1</sup>)

Sections 7.1. to 7.1.3 are renumbered as 7.1.3 to 7.1.5.

21. A new title and section 7.1.6 are added to read as follows:

'On-board Diagnostics (OBD)

- 7.1.6. If a verification of the performance of the OBD system is to be carried out, it must be conducted in accordance with the following:
- 7.1.6.1. When the approval authority determines that the quality of production seems unsatisfactory a vehicle is randomly taken from the series and subjected to the tests described in Annex XI, Appendix 1.
- 7.1.6.2. The production is deemed to conform if this vehicle meets the requirements of the tests described in Annex XI, Appendix 1.
- 7.1.6.3. If the vehicle taken from the series does not satisfy the requirements of section 7.1.6.1 a further random sample of four vehicles must be taken from the series and subjected to the tests described in Annex XI, Appendix 1. The tests may be carried out on vehicles which have been run in for no more than 15 000 km.
- 7.1.6.4. The production is deemed to conform if at least 3 vehicles meet the requirements of the tests described in Annex XI, Appendix 1.'
- 22. A new section 7.1.7. is added as follows:
  - '7.1.7. On the basis of the audit referred to in 7.1.1, the type-approval authority must either:
    - decide that conformity in use is satisfactory and not take any further action, or
    - decide that the information is insufficient or the conformity of vehicles in use is unsatisfactory, and proceed to
      have vehicles tested in accordance with Appendix 3 to this Annex.
  - 7.1.7.1. Where type I tests are considered necessary to check the conformity of emission control devices with the requirements for their performance while in service, such tests must be carried out using a test procedure meeting the statistical criteria defined in Appendix 4 to this Annex.

 $<sup>^{(1)}</sup>$  Sections 7.1.1 and 7.1.2 will be re-examined and completed without delay in accordance with the procedure laid down in Article 13 of Directive 70/156/EEC while taking into account the particular problems associated with vehicles in Category N<sub>1</sub> and with the vehicles in Category M referred to in footnote 2 to the table in section 5.3.1.4. Proposals must be submitted in good time for their adoption before the dates laid down in Article 2(3).

28.12.98	EN	
----------	----	--

- 7.1.7.2. The type-approval authority, in cooperation with the manufacturer, must select a sample of vehicles with sufficient mileage whose use under normal conditions can be reasonably assured. The manufacturer must be consulted on the choice of the vehicles in the sample and be allowed to attend the confirmatory checks of the vehicles.
- 7.1.7.3. The manufacturer is authorized, under the supervision of the type-approval authority, to carry out checks, even of a destructive nature, on those vehicles with emission levels in excess of the limit values with a view to establishing possible causes of deterioration which cannot be attributed to the manufacturer himself (e. g. use of leaded petrol before the test date). Where the results of the checks confirm such causes, those test results are excluded from the conformity check.
- 7.1.7.4. Where the type-approval authority is not satisfied with the results of the tests in accordance with the criteria defined in Appendix 4, the remedial measures referred to in Article 11 (2) and in Annex X to Directive 70/156/EEC are extended to vehicles in service belonging to the same vehicle type which are likely to be affected with the same defects in accordance with section 6 of Appendix 3.

The plan of remedial measures presented by the manufacturer must be approved by the type-approval authority. The manufacturer is responsible for the execution of the remedial plan as approved.

The type-approval authority must notify its decision to all Member States within 30 days. The Member States may require the same plan of remedial measures be applied to all vehicles of the same type registered in their territory.

7.1.7.5. If a Member State has established that a vehicle type does not conform to the applicable requirements of Appendix 3 to this Annex, it must notify without delay the Member State which granted the original type-approval in accordance with the requirements of Article 11 (3) of Directive 70/156/EEC.

Then, subject to the provision of Article 11(6) of Directive 70/156/EEC, the competent authority of the Member State which granted the original type-approval shall inform the manufacturer that a vehicle type fails to satisfy the requirements of these provisions and that certain measures are expected of the manufacturer. The manufacturer shall submit to the authority, within two months after this notification, a plan of measures to overcome the defects, the substance of which should correspond to the requirements of sections 6.1 to 6.8 of Appendix 3. The competent authority which granted the original type-approval shall, within two months, consult the manufacturer in order to secure agreement on a plan of measures and on carrying out the plan. If the competent authority which granted the original type-approval establishes that no agreement can be reached, the procedure pursuant to Article 11(3) and (4) of Directive 70/156/EEC shall be initiated.'

- 23. Section 8 is deleted.
- 24. A new section 8 is added to read as follows:
  - 8. ON-BOARD DIAGNOSTIC (OBD) SYSTEM FOR MOTOR VEHICLES
  - 8.1. Vehicles of Category  $M_1$  and  $N_1$  equipped with positive-ignition engines must be fitted with an onboard diagnostic (OBD) system for emission control in accordance with Annex XI.
  - 8.2. Vehicles of category  $M_1$  equipped with compression-ignition engines, except
    - vehicles designed to carry more than six occupants including the driver,
    - vehicles whose maximum mass exceeds 2 500 kg,

from 1 January 2003 for new types and from 1 January 2004 for all types, must be fitted with an on-board diagnostic (OBD) system for emission control in accordance with Annex XI.

Where new types of compression-ingnition engined vehicles entering into service prior to this date are fitted with an OBD system, the provisions of sections 6.5.3 to 6.5.3.5 of Annex XI, Appendix 1, are applicable.

8.3. New types of Category  $M_1$  exempted by section 8.2, and new types of vehicles in Category  $N_1$  class I equipped with compression-ignition engines, must, from 1 January 2005, be fitted with an on-board diagnostic (OBD) system for emission control in accordance with Annex XI. New types of vehicles in Category  $N_1$  Classes II and III equipped with compression-ignition engines must, from 1 January 2006, be fitted with on-board diagnostic (OBD) systems for emission control in accordance with Annex XI.

Where compression-ignition engined vehicles entering into service prior to the dates given in this section are fitted with OBD systems, the provisions of sections 6.5.3 to 6.5.3.5 of Annex XI, Appendix 1, are applicable.

## 8.4. Vehicles of other Categories

Vehicles of other Categories or vehicles of Category  $M_1$  and  $N_1$  not covered by 8.1, 8.2 or 8.3, may be fitted with an on-board diagnostic system. In this case, sections sections 6.5.3 to 6.5.3.5 of Annex XI, Appendix 1, are applicable.

#### 25. New Appendices 3 and 4 are added as follows:

#### 'Appendix 3

## IN-SERVICE CONFORMITY CHECK

## 1. INTRODUCTION

This Appendix sets out the criteria referred to in section 7.1.7 of this Annex regarding the selection of vehicles for testing and the procedures for the in-service conformity control.

## 2. SELECTION CRITERIA

The criteria for acceptance of a selected vehicle are defined in sections 2.1 to 2.8 of this Appendix. Information is collected by vehicle examination and an interview with the owner/driver.

- 2.1. The vehicle must belong to a vehicle type that is type-approved under this Directive and covered by a certificate of conformity in accordance with Directive 70/156/EEC. It must be registered and used in the European Community.
- 2.2. The vehicle must have been in service for at least 15 000 km or 6 months, whichever is the later, and for no more than 80 000 km or 5 years, whichever is the sooner.
- 2.3. There must be a maintenance record to show that the vehicle has been properly maintained, e. g. has been serviced in accordance with the manufacturer's recommendations.
- 2.4. The vehicle must exhibit no indications of abuse (e. g. racing, overloading, misfuelling, or other misuse), or other factors (e. g. tampering) that could affect emission performance. In the case of vehicles fitted with an OBD system, the fault code and mileage information stored in the computer are taken into account. A vehicle must not be selected for testing if the information stored in the computer shows that the vehicle has operated after a fault code was stored and a relatively prompt repair was not carried out.
- 2.5. There must have been no unauthorized major repair to the engine or major repair of the vehicle.
- 2.6. The lead content and sulphur content of a fuel sample from the vehicle tank must meet applicable standards and there must be no evidence of misfuelling. Checks may be done in the tailpipe, etc.
- 2.7. There must be no indication of any problem that might jeopardize the safety of laboratory personnel.
- 2.8. All anti-pollution system components on the vehicle must be in conformity with the applicable type-approval.

### 3. DIAGNOSIS AND MAINTENANCE

Diagnosis and any normal maintenance necessary must be performed on vehicles accepted for testing, prior to measuring exhaust emissions, in accordance with the procedure laid down in section 3.1 to 3.7.

- 3.1. The following checks must be carried out: checks on air filter, all drive belts, all fluid levels, radiator cap, all vacuum hoses and electrical wiring related to the antipollution system for integrity; checks on ignition, fuel metering and anti-pollution device components for maladjustments and/or tampering. All discrepancies must be recorded.
- 3.2. The OBD system shall be checked for proper functioning. Any malfunction indications in the OBD memory must be recorded and the requisite repairs must be carried out. If the OBD malfunction indicator registers a malfunction during a preconditioning cycle, the fault may be identified and repaired. The test may be re-run and the results of that repaired vehicle used.
- 3.3. The ignition system must be checked and defective components replaced, for example spark plugs, cables, etc.
- 3.4. The compression must be checked. If the result is unsatisfactory the vehicle is rejected.
- 3.5. The engine parameters must be checked to the manufacturer's specifications and adjusted if necessary.

- 3.6. If the vehicle is within 800 km of a scheduled maintenance service, that service must be performed according to the manufacturer's instructions. Regardless of odometer reading, the oil and air filter may be changed at the request of the manufacturer.
- 3.7. Upon acceptance of the vehicle, the fuel must be replaced with appropriate emission test reference fuel, unless the manufacturer accepts the use of market fuel.

## 4. IN-SERVICE TESTING

- 4.1. When a check on vehicles is deemed necessary, emission tests in accordance with Annex III to this Directive are performed on pre-conditioned vehicles selected in accordance with the requirements of sections 2 and 3 of this Appendix.
- 4.2. Vehicles equipped with an OBD system may be checked for proper in-service functionality of the malfunction indication, etc., in relation to levels of emissions (e. g. the malfunction indication limits defined in Annex XI to this Directive) for the type-approved specifications.
- 4.3. The OBD system may be checked, for example, for levels of emissions above the applicable limit values with no malfunction indication, systematic erroneous activation of the malfunction indication and identified faulty or deteriorated components in the OBD system.
- 4.4. If a component or system operates in a manner not covered by the particulars in the type-approval certificate and/or information package for such vehicle types and such deviation has not been authorized under Article 5 (3) or (4) of Directive 70/156/EEC, with no malfunction indication by the OBD, the component or system must not be replaced prior to emission testing, unless it is determined that the component or system has been tampered with or abused in such a manner that the OBD does not detect the resulting malfunction.

# 5. EVALUATION OF RESULTS

- 5.1. The test results are submitted to the evaluation procedure in accordance with Appendix 4 to this Annex.
- 5.2. Test results must not be multiplied by deterioration factors.

#### 6. PLAN OF REMEDIAL MEASURES

- 6.1. When the type-approval authority is certain that a vehicle type is not in conformity with the requirements of these provisions, it must request the manufacturer to submit a plan of remedial measures to remedy the non-compliance.
- 6.2. The plan of remedial measures must be filed with the type-approval authority not later than 60 working days from the date of the notification referred to in section 6.1. The type-approval authority must within 30 working days declare its approval or disapproval of the plan of remedial measures. However, where the manufacturer can demonstrate, to the satisfaction of the competent type-approval authority, that further time is required to investigate the non-compliance in order to submit a plan of remedial measures, an extension is granted.
- 6.3. The remedial measures must apply to all vehicles likely to be affected by the same defect. The need to amend the type-approval documents must be assessed.
- 6.4. The manufacturer must provide a copy of all communications related to the plan of remedial measures, and must also maintain a record of the recall campaign, and supply regular status reports to the type-approval authority.
- 6.5. The plan of remedial measures must include the requirements specified in 6.5.1 to 6.5.11. The manufacturer must assign a unique identifying name or number to the plan of remedial measures.
- 6.5.1. A description of each vehicle type included in the plan of remedial measures.
- 6.5.2. A description of the specific modifications, alterations, repairs, corrections, adjustments, or other changes to be made to bring the vehicles into conformity including a brief summary of the data and technical studies which support the manufacturer's decision as to the particular measures to be taken to correct the non-conformity.
- 6.5.3. A description of the method by which the manufacturer informs the vehicle owners.
- 6.5.4. A description of the proper maintenance or use, if any, which the manufacturer stipulates as a condition of eligibility for repair under the plan of remedial measures, and an explanation of the manufacturer's reasons for imposing any such condition. No maintenance or use conditions may be imposed unless it is demonstrably related to the non-conformity and the remedial measures.

- 6.5.5. A description of the procedure to be followed by vehicle owners to obtain correction of the non-conformity. This must include a date after which the remedial measures may be taken, the estimated time for the workshop to perform the repairs and where they can be done. The repair must be done expediently, within a reasonable time after delivery of the vehicle.
- 6.5.6. A copy of the information transmitted to the vehicle owner.
- 6.5.7. A brief description of the system which the manufacturer uses to assure an adequate supply of component or systems for fulfilling the remedial action. It must be indicated when there will be an adequate supply of components or systems to initiate the campaign.
- 6.5.8. A copy of all instructions to be sent to those persons who are to perform the repair.
- 6.5.9. A description of the impact of the proposed remedial measures on the emissions, fuel consumption, driveability, and safety of each vehicle type, covered by the plan of remedial measures with data, technical studies, etc. which support these conclusions.
- 6.5.10. Any other information, reports or data the type-approval authority may reasonably determine is necessary to evaluate the plan of remedial measures.
- 6.5.11. Where the plan of remedial measures includes a recall, a description of the method for recording the repair must be submitted to the type-approval authority. If a label is used, an example of it must be submitted.
- 6.6. The manufacturer may be required to conduct reasonably designed and necessary tests on components and vehicles incorporating a proposed change, repair, or modification to demonstrate the effectiveness of the change, repair, or modification.
- 6.7. The manufacturer is responsible for keeping a record of every vehicle recalled and repaired and the workshop which performed the repair. The type-approval authority must have access to the record on request for a period of 5 years from the implementation of the plan of remedial measures.
- 6.8. The repair and/or modification or addition of new equipment shall be recorded in a certificate supplied by the manufacturer to the vehicle owner.

Appendix 4(1)

#### STATISTICAL PROCEDURE FOR IN-SERVICE CONFORMITY TESTING

- 1. This Appendix describes the procedure to be used to verify the in-service conformity requirements for the type I test.
- 2. Two different procedures are to be followed:
  - 1. One dealing with vehicles identified in the sample, due to an emission-related defect, causing outliers in the results (section 3).
  - 2. The other dealing with the total sample (section 4).
- 3. PROCEDURE TO BE FOLLOWED WITH OUTLYING EMITTERS IN THE SAMPLE.
- 3.1. A vehicle is said to be an outlying emitter, when for any regulated component the limit value as shown in section 5.3.1.4 of Annex I is exceeded significantly.
- 3.2. With a minimum sample size of 3, and a maximum sample size as determined by the procedure of paragraph 4, the sample is scanned for the occurrence of outlying emitters.
- 3.3. When an outlying emitter is found, the cause of the excess emission must be determined.
- 3.4. When more than one vehicle is found to be an outlying emitter, due to the same cause, the sample is regarded as having failed.
- 3.5. When only one outlying emitter has been found, or when more than one outlying emitter is found, but due to different causes, the sample is increased by one vehicle, unless the maximum sample size has already been reached.
- 3.5.1. When in the increased sample more than one vehicle is found to be an outlying emitter, due to the same cause, the sample is regarded as having failed.

<sup>(1)</sup> The provisions laid down in Appendix 4 must be re-examined and completed without delay in accordance with the procedure laid down in Article 13 of Directive 70/156/EEC.

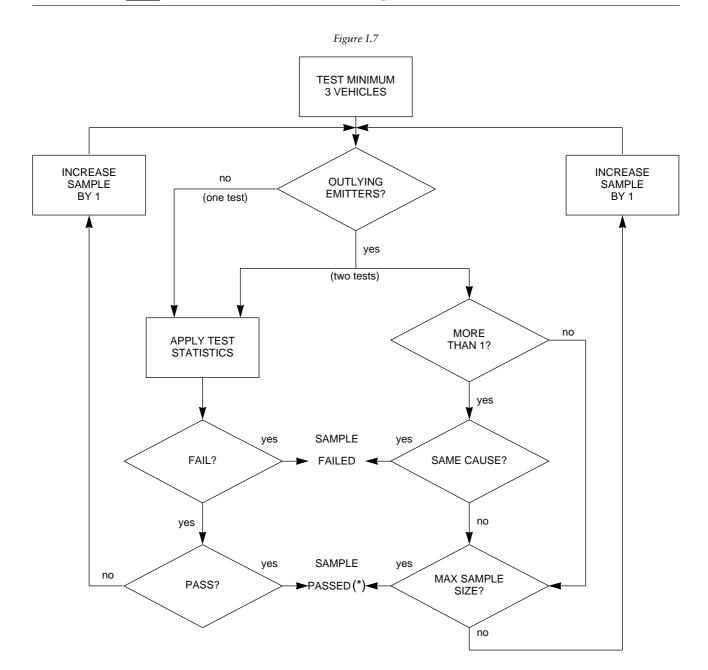
28.12.98	EN         Official Journal of the European Communities         L 350	/23
3.5.2.	When in the maximum sample size not more than one outlying emitter is found, where the excess emission is to the same cause, the sample is regarded as having passed with regard to the requirements of section 3 of Appendix.	
3.6.	Whenever a sample is increased due to the requirements of 3.5, the statistical procedure of paragraph 4 is applied to the increased sample.	lied
4.	PROCEDURE TO BE FOLLOWED WITHOUT SEPARATE EVALUATION OF OUTLYING EMITTERS IN T SAMPLE.	HE
4.1.	With a minimum sample size of three the sampling procedure is set so that the probability of a batch passing a with 40 % of the production defective is 0,95 (producer's risk = 5 %) while the probability of a batch be accepted with 75 % of the production defective is 0,15 (consumer's risk = 15 %).	
4.2.	For each of the pollutants given in section 6.2.1 of Annex I, the following procedure is used (see Figure I/7).	
	Where	
	L = the limit value for the pollutant,	
	$X_i$ = the value of the measurement for the i-th vehicle of the sample, n = the current sample number.	
	n – the current sample number.	
4.3.	The test statistic quantifying the number of non-conforming vehicles, i. e. $x_i > L$ , is computed for the sample.	,
4.4.	Then:	
	<ul> <li>if the test statistic does not exceed the pass decision number for the sample size given in the following table pass decision is reached for the pollutant,</li> </ul>	e, a
	<ul> <li>if the test statistic equals or exceeds the fail decision number for the sample size given in the following table fail decision is reached for the pollutant,</li> </ul>	e, a
	- otherwise, an additional vehicle is tested and the procedure is applied to the sample with one extra unit.	
	In the following table the pass and fail decision numbers are computed in accordance with the Internation Standard ISO 8422:1991.	mal

A sample is regarded as having passed the test when it has passed both the requirements of sections 3 and 4 of this Appendix.

5.

Cumulative sample size	Pass decision number	Fail decision number
3	0	_
4	1	_
5	1	5
6	2	6
7	2	6
8	3	7
9	4	8
10	4	8
11	5	9
12	5	9
13	6	10
14	6	11
15	7	11
16	8	12
17	8	12
18	9	13
19	9	13
20	11	12

Table for Acceptance - Rejection Sampling Plan by Attributes



(\*) If it fullfills both tests'.

# ANNEX II

28.	12.98 EN	Official Journal of the European Communities	L 350/25
27.	The following new	sections and footnotes are added to section 3:	
	'3.2.12.2.8.	On-board-diagnostic (OBD) system	
	3.2.12.2.8.1.	Written description and/or drawing of the MI:	
	3.2.12.2.8.2.	List and purpose of all components monitored by the OBD system:	
	3.2.12.2.8.3.	Written description (general working principles) for:	
	3.2.12.2.8.3.1.	Positive-ignition engines ( <sup>1</sup> ):	
	3.2.12.2.8.3.1.1.	Catalyst monitoring ( <sup>1</sup> ):	
	3.2.12.2.8.3.1.2.	Misfire detection (1):	
	3.2.12.2.8.3.1.3.	Oxygen sensor monitoring ( <sup>1</sup> ):	
	3.2.12.2.8.3.1.4.	Other components monitored by the OBD system (1):	
	3.2.12.2.8.3.2.	Compression-ignition engines ( <sup>1</sup> ):	
	3.2.12.2.8.3.2.1.	Catalyst monitoring ( <sup>1</sup> ):	
	3.2.12.2.8.3.2.2.	Particulate trap monitoring ( <sup>1</sup> ):	
	3.2.12.2.8.3.2.3.	Electronic fuelling system monitoring ( <sup>1</sup> ):	
	3.2.12.2.8.3.2.4.	Other components monitored by the OBD system (1):	
	3.2.12.2.8.4.	Criteria for MI activation (fixed number of driving cycles or statistical method):	
	3.2.12.2.8.5.	List of all OBD output codes and formats used (with explanation of each):	

<sup>(1)</sup> Delete where inapplicable.

#### ANNEX III

#### 28. Section 2.3.1:

- Paragraphs 2 and 3 are deleted.
- Paragraph 2 (former paragraph 4) reads as follows:

'Vehicles which do not attain the acceleration . . .' (rest unchanged).

29. Section 6.1.3:

The first sentence reads as follows:

'A current of air of variable speed is blown over the vehicle.'

30. Section 6.2.2:

'The first cycle starts on the initiation of the engine start-up procedure.'

Section 7.1:

'Sampling begins (BS) before or at the initiation of the engine start-up procedure and ends on conclusion of the final idling period in the extra-urban cycle (part two, end of sampling (ES)) or, in the case of test type VI of the final idling period of the last elementary cycle (part one).'

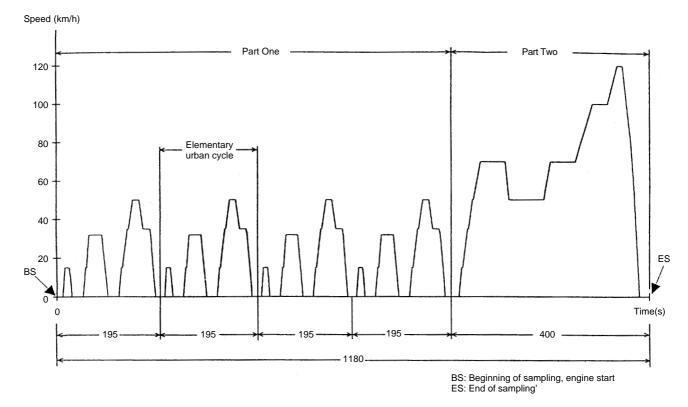
#### Appendix 1

#### 31. Section 1.1:

- Figure III.1.1 is replaced by the following new figure:

# 'Figure III.1.1

#### Operating cycle for the Type I test



- In the English version in column 5 of Table III.1.2 (entitled: 'Speed (km/h)'); operation 23 reads as follows:

#### 32. Sections 4 to 4.3 including Table III.1.4 and Figure III.1.4 are deleted.

#### Appendix 3

33. Section 5.1.1.2.7:

In the English version, the formula reads as follows:

$$P = \frac{M V \Delta V}{500 T},$$

## ANNEX VI

- 34. Sections 1 to 6 read as follows:
  - '1. INTRODUCTION

This Annex describes the procedure for the Type IV test in accordance with section 5.3.4 of Annex I.

This procedure describes a method for a determination of the loss of hydrocarbons by evaporation from the fuel systems of vehicles with positive-ignition engines.

#### 2. DESCRIPTION OF TEST

The evaporative emission test (Figure VI.1) is designed to determine hydrocarbon evaporative emissions as a consequence of diurnal temperatures fluctuation, hot soaks during parking, and urban driving. The test consists of these phases:

- test preparation including an urban (Part One) and extra-urban (Part Two) driving cycle,
- hot soak loss determination,
- diurnal loss determination.

Mass emissions of hydrocarbons from the hot soak and the diurnal loss phases are added up to provide an overall result for the test.

- 3. VEHICLE AND FUEL
- 3.1. Vehicle
- 3.1.1. The vehicle must be in good mechanical condition and have been run in and driven at least 3 000 km before the test. The evaporative emission control system must be connected and have been functioning correctly over this period and the carbon canister(s) must have been subject to normal use, neither undergoing abnormal purging nor abnormal loading.

## 3.2. Fuel

- 3.2.1. The appropriate reference fuel must be used, as defined in Annex IX to this Directive.
- 4. TEST EQUIPMENT FOR EVAPORATIVE TEST

#### 4.1. Chassis dynamometer

The chassis dynamometer must meet the requirements of Annex III.

# 4.2. Evaporative emission measurement enclosure

The evaporative emission measurement enclosure must be a gas-tight rectangular measuring chamber able to contain the vehicle under test. The vehicle must be accessible from all sides and the enclosure when sealed must be gas tight in accordance with Appendix 1. The inner surface of the enclosure must be impermeable and non-reactive to hydrocarbons. The temperature conditioning system must be capable of controlling the internal enclosure air temperature to follow the prescribed temperature versus time profile throughout the test, and an average tolerance of  $\pm 1$  K over the duration of the test.

The control system must be tuned to provide a smooth temperature pattern that has a minimum of overshoot, hunting, and instability about the desired long-term ambient temperature profile. Interior surface temperatures must not be less than 278 °K (5 °C) nor more than 320 °K (55 °C) at any time during the diurnal emission test.

Wall design must be such as to promote good dissipation of heat. Interior surface temperatures must not be below 293 °K (20 °C), nor above 325 °K (52 °C) for the duration of the hot soak test.

To accommodate the volume changes due to enclosure temperature changes, either a variable-volume or fixed-volume enclosure may be used.

4.2.1. *Variable-volume enclosure* 

The variable-volume enclosure expands and contracts in response to the temperature change of the air mass in the enclosure. Two potential means of accommodating the internal volume changes are movable panel(s), or a bellows design, in which an impermeable bag or bags inside the enclosure expand(s) and contracts(s) in response to internal pressure changes by exchanging air from outside the enclosure. Any design for volume accommodation must maintain the integrity of the enclosure as specified in Appendix 1 over the specified temperature range.

Any method of volume accommodation must limit the differential between the enclosure internal pressure and the barometric pressure to a maximum value of  $\pm$  5 hPa.

The enclosure must be capable of latching to a fixed volume. A variable volume enclosure must be capable of accommodating a  $\pm$  7 % change from its 'nominal volume' (see Appendix 1 section 2.1.1), taking into account temperature and barometric pressure variation during testing.

#### 4.2.2. Fixed-volume enclosure

The fixed-volume enclosure must be constructed with rigid panels that maintain a fixed enclosure volume, and meet the requirements below.

- 4.2.2.1. The enclosure must be equipped with an outlet flow stream that withdrawns air at a low, constant rate from the enclosure throughout the test. An inlet flow stream may provide make-up air to balance the outgoing flow with incoming ambient air. Inlet air must be filtered with activated carbon to provide a relatively constant hydrocarbon level. Any method of volume accommodation must maintain the differential between the enclosure internal pressure and the barometric pressure between 0 and -5 hPa.
- 4.2.2.2. The equipment must be capable of measuring the mass of hydrocarbon in the inlet and outlet flow streams with a resolution of 0,01 gram. A bag sampling system may be used to collect a proportional sample of the air withdrawn from and admitted to the enclosure. Alternatively, the inlet and outlet flow streams may be continuously analysed using an on-line FID analyser and integrated with the flow measurements to provide a continuous record of the mass hydrocarbon removal.

#### 4.3. Analytical systems

- 4.3.1. Hydrocarbon analyser
- 4.3.1.1. The atmosphere within the chamber is monitored using a hydrocarbon detector of the flame ionization detector (FID) type. Sample gas must be drawn from the mid-point of one side wall or roof of the chamber and any bypass flow must be returned to the enclosure, preferably to a point immediately downstream of the mixing fan.
- 4.3.1.2. The hydrocarbon analyser must have a response time to 90 % of final reading of less than 1,5 seconds. Its stability must be better than 2 % of full scale at zero and at 80 %  $\pm$  20 % of full scale over a 15-minute period for all operational ranges.
- 4.3.1.3. The repeatability of the analyser expressed as one standard deviation must be better than 1 % of full scale deflection at zero and at 80  $\% \pm 20$  % of full scale on all ranges used.
- 4.3.1.4. The operational ranges of the analyser must be chosen to give best resolution over the measurement, calibration and leak checking procedures.
- 4.3.2. Hydrocarbon analyser data recording system
- 4.3.2.1. The hydrocarbon analyser must be fitted with a device to record electrical signal output either by strip chart recorder or other data processing system at a frequency of at least once per minute. The recording system must have operating characteristics at least equivalent to the signal being recorded and must provide a permanent record of results. The record must show a positive indication of the beginning and end of the hot soak or diurnal emission test (including beginning and end of sampling periods along with the time elapsed between start and completion of each test).

## Figure VI.1 Evaporative emission determination 3 000 km run-in period (no excessive purge/load) Ageing of canister(s) verified Steam clean of vehicle (if necessary) Start Fuel temperature: 283 K to 287 K (10°-14 $^{\circ}\text{C}).$ Fuel drain and refill 40 % ± 2 % of nominal tank capacity Ambient temperature: 293 K to 303 K (20°-30 °C) max 1 h Canister load to Canister load to breakthrough Butane/nitrogen loading to 2-grams breakthrough breakthrough (butane) (petrol) Repeated diurnal heat builds Fuel temperature: 291 K ± 8 K (18° ± 8 °C) to 2-gram breakthrough Fuel drain and refill 40 % ± 2 % of nominal tank capacity max 1 h $T_{start} = 293 \text{ K} (20 \text{ °C}).$ $\Delta T = 15 \text{ K}$ Ambient temperature: 293 K to 303 K (20°-30 °C) Type I: one Part 1 + two Parts 2. Preconditioning drive T<sub>start</sub> = 293 K to 303 K (20°-30 °C). max 5 min 12 to Soak Ambient temperature: = 293 K to 303 K (20°-30 °C). 36 h Type I: one Part 1 + one Part 2 Type I test drive T<sub>start</sub> = 293 K to 303 K (20°-30 °C). max 2 min evaporative system Type I: Part 1 conditioning-driving and max 2 min from max engine shut-off 7 min T<sub>min</sub> = 296 K (23 °C). Hot soak test T<sub>max</sub> = 304 K (31 °C). 60 min ± 0,5 min 6 to Soak T = 293 K ± 2 K (20° ± 2 °C) last 6 hours. 36 h T<sub>start</sub> = 293 K (20 °C). $T_{max} = 308 \text{ K}; \Delta T = 15 \text{ K}$ **Diurnal test** 24 hours. No of diurnals = 1 End

- Note: 1. Evaporative emission control families details clarified.
  - 2. Tailpipe emissions may be measured during type I test drive, but these are not used for legislative purposes. Exhaust emission legislative test remains separate.

L 350/30	EN Official Journal of the European Communities	28.12.98
4.4.	Fuel tank heating (only applicable for gasoline canister load option)	
4.4.1.	The fuel in the vehicle tank(s) must be heated by a controllable source of heat; for example a W capacity is suitable. The heating system must apply heat evenly to the tank walls beneath the as not to cause local overheating of the fuel. Heat must not be applied to the vapour in fuel.	ne level of the fuel so
4.4.2.	The tank heating device must make it possible to heat the fuel in the tank evenly by 14 °K within 60 minutes, with the temperature sensor position as in 5.1.1. The heating system controlling the fuel temperature to $\pm$ 1,5 °K of the required temperature during the tank heat	must be capable of
4.5.	Temperature recording	
4.5.1.	The temperature in the chamber is recorded at two points by temperature sensors which are show a mean value. The measuring points are extended approximately 0,1 m into the enclose centre line of each side wall at a height of 0,9 $\pm$ 0,2 m.	e connected so as to ure from the vertical
4.5.2.	The temperatures of the fuel $tank(s)$ are recorded by means of the sensor positioned in the fue the case of use of the gasoline canister load option (5.1.5).	el tank as in 5.1.1 in
4.5.3.	Temperatures must, throughout the evaporative emission measurements, be recorded or processing system at a frequency of at least once per minute.	entered into a data
4.5.4.	The accuracy of the temperature recording system must be within $\pm$ 1,0 °K and the temperatur being resolved to $\pm$ 04, °K.	e must be capable of
4.5.5.	The recording or data processing system must be capable of resolving time to $\pm 15$ seconds.	
4.6.	Pressure recording	
4.6.1.	The difference $\Delta_p$ between barometric pressure within the test area and the enclosure interthroughout the evaporative emission measurements, be recorded or entered into a data profrequency of at least once per minute.	
4.6.2.	The accuracy of the pressure recording system must be within $\pm$ 2 hPa and the pressure must resolved to $\pm$ 0,2 hPa.	be capable of being
4.6.3.	The recording or data processing system must be capable of resolving time to $\pm 15$ seconds.	
4.7.	Fans	
4.7.1.	By the use of one or more fans or blowers with the SHED door(s) open it must be po hydrocarbon concentration in the chamber to the ambient hydrocarbon level.	ssible to reduce the
4.7.2.	The chamber must have one or more fans or blowers of likely capacity $0,1$ to $0,5$ m <sup>3</sup> s <sup>-1</sup> with mix the atmosphere in the enclosure. It must be possible to attain an even temperature concentration in the chamber during measurements. The vehicle in the enclosure must not be stream of air from the fans or blowers.	re and hydrocarbon
4.8.	Gases	
4.8.1.	The following pure gases must be available for calibration and operation:	
	− purified synthetic air (purity: < 1 ppm C <sub>1</sub> equivalent ≤ 1 ppm CO, ≤ 400 ppm CO <sub>2</sub> , ≤ 0 content between 18 % and 21 % by volume,	,1 ppm NO); oxygen
	- hydrocarbon analyser fuel gas (40 $\%$ $\pm$ 2 $\%$ hydrogen, and balance helium with less than hydrocarbon, less than 400 ppm CO <sub>2</sub> ),	1 ppm C <sub>1</sub> equivalent
	- propane (C <sub>3</sub> H <sub>8</sub> ), 99,5 % minimum purity,	
	- butane (C <sub>4</sub> H <sub>10</sub> ), 98 % minimum purity,	
	- nitrogen (N <sub>2</sub> ), 98 % minimum purity.	
4.8.2.	Calibration and span gases must be available containing mixtures of propane ( $C_3H_8$ ) and purifitrue concentrations of a calibration gas must be within $\pm 2$ % of stated figures. The accuracy obtained when using a gas divider must be to within $\pm 2$ % of the true value. The concert Appendix 1 may also be obtained by the use of a gas divider using synthetic air as the dilue	y of the diluted gases ntrations specified in

#### 28.12.98

EN

# Official Journal of the European Communities

4.9. Additional equipment

- 4.9.1. The absolute humidity in the tests area must be measurable to within  $\pm$  5 %.
- 5. TEST PROCEDURE
- 5.1. Test preparation
- 5.1.1. The vehicle is mechanically prepared before the test as follows:
  - the exhaust system of the vehicle must not exhibit any leaks,
  - the vehicle may be steam cleaned before the test,
  - in the case of use of the gasoline canister load option (5.1.5) the fuel tank of the vehicle must be equipped with a temperature sensor to enable the temperature to be measured at the mid-point of the fuel in the fuel tank when filled to 40 % of its capacity,
  - additional fittings, adapters of devices may be fitted to the fuel system in order to allow a complete draining of the fuel tank. For this purpose it is not necessary to modify the shell of the tank,
  - the manufacturer may propose a test method in order to take into account the loss of hydrocarbons by evaporation coming only from the fuel system of the vehicle.
- 5.1.2. The vehicle is taken into the test area where the ambient temperature is between 293 °K and 303 °K (20 and 30 °C).
- 5.1.3. The ageing of the canister(s) has to be verified. This may be done by demonstrating that it has accumulated a minimum of 3 000 km. If this demonstration is not given, the following procedure is used. In the case of a multiple canister system each canister must undergo the procedure separately.
- 5.1.3.1. The canister is removed from the vehicle. Special care must be taken during this step to avoid damage to components and the integrity of the fuel system.
- 5.1.3.2. The weight of the canister must be checked.
- 5.1.3.3. The canister is connected to a fuel tank, possibly an external one, filled with reference fuel, to 40 % volume of the fuel tank(s).
- 5.1.3.4. The fuel temperature in the fuel tank must be between 283 °K (10 °C) and 287 °K (14 °C).
- 5.1.3.5. The (external) fuel tank is heated from 288 °K to 318 °K (15 ° to 45 °C) (1 °C increase every 9 minutes).
- 5.1.3.6. If the canister reaches breakthrough before the temperature reaches 318 °K (45 °C), the heat source must be turned off. Then the canister is weighed. If the canister did not reach breakthrough during the heating to 318 °K (45° °C), the procedure from 5.1.3.3 must be repeated until breakthrough occurs.
- 5.1.3.7. Breakthrough may be checked as is described in 5.1.5 and 5.1.6 of this Annex, or with the use of another sampling and analytical arrangement capable of detecting the emission of hydrocarbons from the canister at breakthrough.
- 5.1.3.8. The canister must be purged with  $25 \pm 5$  litres per minute with the emission laboratory air until 300 bed volume exchanges are reached.
- 5.1.3.9. The weight of the canister must be checked.
- 5.1.3.10. The steps of the procedure in 5.1.3.4 to 5.1.3.9 must be repeated nine times. The test may be terminated prior to that, after not less than three ageing cycles, if the weight of the canister after the last cycles has stabilized.
- 5.1.3.11. The evaporative emission canister is reconnected and the vehicle restored to its normal operating condition.
- 5.1.4. One of the methods specified in 5.1.5 and 5.1.6 must be used to precondition the evaporative canister. For vehicles with multiple canisters, each canister must be preconditioned separately.
- 5.1.4.1. Canister emissions are measured to determine breakthrough.

Breakthrough is here defined as the point at which the cumulative quantity of hydrocarbons emitted is equal to 2 grams.

5.1.4.2. Breakthrough may be verified using the evaporative emission enclosure as described in 5.1.5 and 5.1.6 respectively. Alternatively, breakthrough may be determined using an auxiliary evaporative canister connected downstream of the vehicle's canister. The auxiliary canister must be well purged with dry air prior to loading.

5.1.4.3. The measuring chamber must be purged for several minutes immediately before the test until a stable background is obtained. The chamber air mixing fan(s) must be switched on at this time.

The hydrocarbon analyser must be zeroed and spanned immediately before the test.

- 5.1.5. Canister loading with repeated heat builds to breakthrough
- 5.1.5.1. The fuel tank(s) of the vehicle(s) is (are) emptied using the fuel tank drain(s). This must be done so as not to abnormally purge or abnormally load the evaporative control devices fitted to the vehicle. Removal of the fuel cap is normally sufficient to achieve this.
- 5.1.5.2. The fuel tank(s) is (are) refilled with test fuel at a temperature of between 283 °K to 287 °K (10 to 14 °C) to 40 %  $\pm 2$  % of the tank's normal volumetric capacity. The fuel cap(s) of the vehicle must be fitted at this point.
- 5.1.5.3. Within one hour of being refuelled the vehicle must be placed, with the engine shut off, in the evaporative emission enclosure. The fuel tank temperature sensor is connected to the temperature recording system. A heat source must be properly positioned with respect to the fuel tank(s) and connected to the temperature controller. The heat source is specified in 4.4. In the case of vehicles fitted with more than one fuel tank, all the tanks must be heated in the same way as described below. The temperatures of the tanks must be identical to within  $\pm$  1,5 °K.
- 5.1.5.4. The fuel may be artificially heated to the starting diurnal temperature of 293 °K (20 °C)  $\pm$  1 °K.
- 5.1.5.5. When the fuel temperature reaches at last 292 °K (19 °C), the following steps must be taken immediately: the purge blower must be turned off; enclosure doors closed and sealed; and measurement initiated of the hydrocarbon level in the enclosure.
- 5.1.5.6. When the fuel temperature of the fuel tank reaches 293 °K (20 °C) a linear heat build of 15 °K (15 °C) begins. The fuel must be heated in such a way that the temperature of the fuel during the heating conforms to the function below to within  $\pm$  1,5 °K. The elapsed time of the heat build and temperature rise is recorded.

 $T_r = T_0 + 0,2333 \times t$ 

where:

- $T_r$  = required temperature (K);
- $T_o$  = initial temperature (K);
- t = time from start of the tank heat build in minutes.
- 5.1.5.7. As soon as breakthrough occurs or when the fuel temperature reaches 308 °K (35 °C), whichever occurs first, the heat source is turned off, the enclosure doors unsealed and opened, and the vehicle fuel tank cap(s) removed. If breakthrough has not occurred by the time the fuel temperature 308 °K (35 °C), the heat source is removed from the vehicle, the vehicle removed from the evaporative emission enclosure and the entire procedure outlined in 5.1.7 repeated until breakthrough occurs.
- 5.1.6. Butane loading to breakthrough
- 5.1.6.1. If the enclosure is used for the determination of the breakthrough (see 5.1.4.2) the vehicle must be placed, with the engine shut off, in the evaporative emission enclosure.
- 5.1.6.2. The evaporative emission canister must be prepared for the canister loading operation. The canister must not be removed from the vehicle, unless access to it in its normal location is so restricted that loading can only reasonably be accomplished by removing the canister from the vehicle. Special care must be taken during this step to avoid damage to the components and the integrity of the fuel system.
- 5.1.6.3. The canister is loaded with a mixture composed of 50 % butane and 50 % nitrogen by volume at a rate of 40 grams butane per hour.
- 5.1.6.4. As soon as the canister reaches breakthrough, the vapour source must be shut off.
- 5.1.6.5. The evaporative emission canister must then be reconnected and the vehicle restored to its normal operating condition.
- 5.1.7. Fuel drain and refill
- 5.1.7.1. The fuel tank(s) of the vehicle(s) is (are) emptied using the fuel tank drain(s). This must be done so as not to abnormally purge or abnormally load the evaporative control devices fitted to the vehicle. Removal of the fuel cap is normally sufficient to achieve this.

5.1.7.2. The fuel tank(s) is (are) refilled with test fuel at a temperature of between 291 °K  $\pm$  8 °C (18  $\pm$  8 °C) to 40  $\pm$  2 % of the tank's normal volumetric capacity. The fuel cap(s) of the vehicle must be fitted at this point.

## 5.2. Preconditioning drive

- 5.2.1. Within one hour from the completing of canister loading in accordance with 5.1.5 or 5.1.6 the vehicle is placed on the chassis dynamometer and driven through one Part One and two Part Two driving cycles of Type I test as specified in Annex III. Exhaust emissions are not sampled during this operation.
- 5.3. Soak
- 5.3.1. Within five minutes of completing the preconditioning operation specified in 5.2.1 the engine bonnet must be completely closed and the vehicle driven off the chassis dynamometer and parked in the soak area. The vehicle is parked for a minimum of 12 hours and a maximum of 36 hours. The engine oil and coolant temperatures must have reached the temperature of the area or within  $\pm 3$  °K of it at the end of the period.

#### 5.4. Dynamometer test

- 5.4.1. After conclusion of the soak period the vehicle is driven through a complete Type I test drive as described in Annex III (cold start urban and extra urban test). Then the engine is shut off. Exhaust emissions may be sampled during this operation but the results must not be used for the purpose of exhaust emission type-approval.
- 5.4.2. Within two minutes of completing the Type I test drive specified in 5.4.1 the vehicle is driven a further conditioning drive consisting of one urban test cycle (hot start) of a Type I test. Then the engine is shut off again. Exhaust emissions need not be sampled during this operation.

## 5.5. Hot soak evaporative emissions test

- 5.5.1. Before the completion of the conditioning drive the measuring chamber must be purged for several minutes until a stable hydrocarbon background is obtained. The enclosure mixing fan(s) must also be turned on at this time.
- 5.5.2. The hydrocarbon analyser must be zeroed and spanned immediately prior to the test.
- 5.5.3. At the end of the conditioning drive the engine bonnet must be completely closed and all connections between the vehicle and the test stand disconnected. The vehicle is then driven to the measuring chamber with a minimum use of the accelerator pedal. The engine must be turned off before any part of the vehicle enters the measuring chamber. The time at which the engine is switched off is recorded on the evaporative emission measurement data recording system and temperature recording begins. The vehicle's windows and luggage compartments must be opened at this stage, if not already opened.
- 5.5.4. The vehicle must be pushed or otherwise moved into the measuring chamber with the engine switched off.
- 5.5.5. The enclosure doors are closed and sealed gas-tight within two minutes of the engine being switched off and within seven minutes of the end of the conditioning drive.
- 5.5.6. The start of a  $60 \pm 0,5$  minute hot soak period begins when the chamber is sealed. The hydrocarbon concentration, temperature and barometric pressure are measured to give the initial readings  $C_{HC,i}$  P<sub>i</sub> and T<sub>i</sub> for the hot soak test. These figures are used in the evaporative emission calculation, section 6. The ambient SHED temperature T must not be less than 296 °K and no more than 304 °K during the 60-minute hot soak period.
- 5.5.7. The hydrocarbon analyser must be zeroed and spanned immediately before the end of the  $60 \pm 0.5$  minute test period.
- 5.5.8. At the end of the  $60 \pm 0.5$  minute test period the hydrocarbon concentration in the chamber must be measured. The temperature and the barometric pressure are also measured. These are the final readings  $C_{HC,f}$ ,  $P_f$  and  $T_f$  for the hot soak test used for the calculation in section 6.

#### 5.6. Soak

5.6.1. The test vehicle must be pushed or otherwise moved to the soak area without use of the engine and soaked for not less than 6 hours and not more than 36 hours between the end of the hot soak test and the start of the diurnal emission test. For at least 6 hours of this period the vehicle must be soaked at 293 °K  $\pm$  2 °K (20 °C  $\pm$  2 °C).

#### 5.7. Diurnal test

- 5.7.1. The test vehicle must be exposed to one cycle of ambient temperature according to the profile specified in Appendix 2 with a maximum deviation of  $\pm 2$  °K at any time. The average temperature deviation from the profile, calculated using the absolute value of each measured deviation, must not exceed 1 °K. Ambient temperature must be measured at least every minute. Temperature cycling begins when time t<sub>start</sub> = 0, as specified in 5.7.6.
- 5.7.2. The measuring chamber must be purged for several minutes immediately before the test until a stable background is obtainable. The chamber mixing fan(s) must also be switched on at this time.
- 5.7.3. The test vehicle, with the engine shut off and the test vehicle windows and luggage compartment(s) opened must be moved into the measuring chamber. The mixing fan(s) must be adjusted in such a way as to maintain a minimum air circulation of 8 km/h under the fuel tank of the test vehicle.
- 5.7.4. The hydrocarbon analyser must be zeroed and spanned immediately before the test.
- 5.7.5. The enclosure doors must be closed and gas-tight sealed.
- 5.7.6. Within 10 minutes of closing and sealing the doors, the hydrocarbon concentration, temperature and barometric pressure are measured to give the initial readings  $C_{HC,i}$ ,  $P_f$  and  $T_f$  for the diurnal test. This is the point where time  $t_{Start} = 0$ .
- 5.7.7. The hydrocarbon analyser must be zeroed and spanned immediately before the end of the test.
- 5.7.8. The end of the emission sampling period occurs 24 hours  $\pm$  6 minutes after the beginning of the initial sampling, as specified in 5.7.6. The time elapsed is recorded. The hydrocarbon concentration, temperature and barometric pressure are measured to give the final readings  $C_{HC,i}$ ,  $P_f$  and  $T_f$  for the diurnal test used for the calculation in section 6. This completes the evaporative emission test procedure.

## 6. CALCULATION

6.1. The evaporative emission tests described in section 5 allow the hydrocarbon emissions from the diurnal and hot soak phases to be calculated. Evaporative losses from each of theses phases is calculated using the initial and final hydrocarbon concentrations, temperatures and pressures in the enclosure, together with the net enclosure volume.

The formula below is used:

$$M_{HC} = k \cdot V \cdot 10^{-4} \cdot \left( \frac{C_{HC, f} \cdot P_f}{T_f} - \frac{C_{HC, i} \cdot P_i}{T_i} \right) + M_{HC, out} - M_{HC, i}$$

where:

- $M_{HC}$  = hydrocarbon mass in grams
- $M_{HC,out}$  = mass of hydrocarbon exiting the enclosure, in the case of fixed-volume enclosures for diurnal emission testing (grams).
- $M_{HC,i}$  = mass of hydrocarbon entering the enclosure, in the case of fixed-volume enclosures for diurnal emission testing (grams).
- $C_{HC}$  = measured hydrocarbon concentration in the enclosure (ppm (volume)  $C_1$  equivalent),
- V = net enclosure volume in cubic metres corrected for the volume of the vehicle, with the windows and the luggage compartment open. If the volume of the vehicle is not determined a volume of 1,42 m<sup>3</sup> is subtracted.
- T = ambient chamber temperature, in °K,
- P = barometric pressure in kPA,
- H/C = hydrogen to carbon ration,

k =  $1,2 \cdot (12 + H/C);$ 

where:

- i is the initial reading,
- f is the final reading,
- H/C is taken to be 2,33 for diurnal test losses,
- H/C is taken to be 2,20 for hot soak losses.

## 6.2. Overall results of test

The overall hydrocarbon mass emission for the vehicle is taken to be:

 $M_{total} = M_{DI} + M_{HS}$ 

where:

 $M_{HS}$  = hydrocarbon mass emission for the hot soak (grams)."

#### Appendix 1

- 35. Sections 1 and 2 read as follows:
  - '1. CALIBRATION FREQUENCY AND METHODS
  - 1.1. All equipment must be calibrated before its initial use and then calibrated as often as necessary and in any case in the month before type-approval testing. The calibration methods to besued are described in this Appendix.
  - 1.2. Normally the series of temperatures which are mentioned firstly must be used. The series of temperatures within square brackets may alternatively be used.
  - 2. CALIBRATION OF THE ENCLOSURE

## 2.1. Initial determination of enclosure internal volume

2.1.1. Before its initial use, the internal volume of the chamber must be determined as follows. The internal dimensions of the chamber are carefully measured, allowing for any irregularities such as bracing struts. The internal volume of the chamber is determined from these measurements.

For variable-volume enclosures, the enclosure must be latched to a fixed volume when the enclosure is held at an ambient temperature of 303 °K (30 °C) [(302 °K (29 °C)]. This nominal volume must be repeatable within  $\pm$  0,5 % of the reported value.

- 2.1.2. The net internal volume is determined by subtracting 1,42 m<sup>3</sup> from the internal volume of the chamber. Alternatively the volume of the test vehicle with the luggage compartment and windows open may be used instead of the 1,42 m<sup>3</sup>.
- 2.1.3. The chamber must be checked as in 2.3. If the propane mass does not agree with the injected mass to within  $\pm$  2 % then corrective action is required.

## 2.2. Determination of chamber background emissions

This operation determines that the chamber does not contain any materials that emit significant amounts of hydrocarbons. The check must be carried out at the enclosure's introduction to service, after any operations in the enclosure which may affect background emissions and at a frequency of at least once per year.

- 2.2.1. Variable-volume enclosures may be operated in either latched or unlatched volume configuration, as described in 2.1.1 Ambient temperatures must be maintained at 308 °K  $\pm$  2 °K (35°  $\pm$  2 °C) [309 °K  $\pm$  2 °K (36°  $\pm$  2 °C)], throughout the 4-hour period mentioned below.
- 2.2.2. Fixed volume enclosures must be operated with inlet and outlet flow streams closed. Ambient temperatures must be maintained at 308 °K ± 2 °K (35° ± 2 °C) [309 °K ± 2 °K (36° ± 2 °C)] throughout the four-hour period mentioned below.
- 2.2.3. The enclosure may be sealed and the mixing fan operated for a period of up to 12 hours before the four-hour background sampling period begins.
- 2.2.4. The analyser (if required) must be calibrated, then zeroed and spanned.
- 2.2.5. The enclosure must be purged until a stable hydrocarbon reading is obtained, and the mixing fan turned on if not already on.

	are measured. These are the initial readings $C_{HC,i}$ , $P_i$ and $T_i$ used in the enclosure background calculation.
2.2.7.	The enclosure is allowed to stand undisturbed with the mixing fan on for a period of four hours.
2.2.8.	At the end of this time the same analyser is used to measure the hydrocarbon concentration in the chamber. The temperature and the barometric pressure are also measured. These are the final readings $C_{HC,f}$ , $P_f$ and $T_f$ .
2.2.9.	The change in mass of hydrocarbons in the enclosure must be calculated over the time of the test in accordance with 2.4 and must not exceed 0,05 g.
2.3.	Calibration and hydrocarbon retention test of the chamber
	The calibration and hydrocarbon retention test in the chamber provides a check on the calculated volume in 2.1 and also measures any leak rate. The enclosure leak rate must be determined at the enclosure's introduction to service, after any operations in the enclosure which may affect the integrity of the enclosure, and at least monthly thereafter. If six consecutive monthly retention checks are successfully completed without corrective action, the enclosure leak rate may be determined quarterly thereafter as long as no corrective action is required.
2.3.1.	The enclosure must be purged until a stable hydrocarbon concentration is reached. The mixing fan is turned on, if not already switched on. The hydrocarbon analyser is zeroed, calibrated if required, and spanned.
2.3.2.	On variable-volume enclosures the enclosure must be latched to the nominal volume position. On fixed-volume enclosures the outlet and inlet flow streams must be closed.
2.3.3.	The ambient temperature control system is then turned on (if not already on) and adjusted for an initial temperature of 308 °K (35 °C) [309 °K (36 °C)].
2.3.4.	When the enclosure stabilizes at 308 °K $\pm$ 2 °K (35° $\pm$ 2 °C) [309 °K $\pm$ 2 °K (36° $\pm$ 2 °C)], the enclosure is sealed and the background concentration, temperature and barometric pressure measured. These are the initial readings $C_{HC,i}$ , $P_i$ and $T_i$ used in the enclosure calibration.
2.3.5.	A quantity of approximately 4 grams of propane is injected into the enclosure. The mass of propane must be measured to an accuracy and precision of $\pm$ 02, % of the measured value.
2.3.6.	The contents of the chamber must be allowed to mix for five minutes and then the hydrocarbon concentration, temperature and barometric pressure are measured. These are the final readings $C_{HC,f}$ , $P_f$ and $T_f$ for the calibration of the enclosure as well as the initial readings $C_{HC,i}$ , $P_i$ and $T_i$ for the retention check.
2.3.7.	On the basis of the readings taken in 2.3.4 and 2.3.6 and the formula in 2.4, the mass of propane in the enclosure is calculated. This must be within $\pm 2$ % of the mass of propane measured in 2.3.5
2.3.8.	For variable-volume enclosures the enclosure must be unlatched from the nominal volume configuration. For fixed-volume enclosures, the outlet and inlet flow streams must be opened.
2.3.9.	The process is then begun of cycling the ambient temperature from 308 °K (35 °C) to 293 °K (20 °C) and back to 308 °K (35 °C) [308,6 °K (35,6 °C) to 295,2 °K (22,2 °C) and back to 308,6 °K (35,6 °C)] over a 24-hour period according to the profile [alternative profile] specified in Appendix 2 within 15 minutes of sealing the enclosure. (Tolerances as specified in section 5.7.1 of Annex VI).
2.3.10.	At the completion of the 24-hour cycling period, the final hydrocarbon concentration, temperature and barometric pressure are measured and recorded. These are the final readings $C_{HC,f}$ , $T_f$ and $P_f$ for the hydrocarbon retention check.
2.3.11.	Using the formula in 2.4, the hydrocarbon mass is then calculated from the readings taken in 2.3.10 and 2.3.6. The mass may not differ by more than 3 % from the hydrocarbon mass given by 2.3.7.
2.4.	Calculations
	The calculation of net hydrocarbon mass change within the enclosure is used to determine the chamber's hydrocarbon background and leak rate. Initial and final readings of hydrocarbon concentration, temperature and barometric pressure are used in the following formula to calculate the mass change.

Official Journal of the European Communities

The chamber is then sealed and the background hydrocarbon concentration, temperature and barometric pressure

28.12.98

L 350/36

2.2.6.

EN

$$M_{HC} = k \cdot V \cdot 10^{-4} \cdot \left( \frac{C_{HC, f} \cdot P_f}{T_f} - \frac{C_{HC, i} \cdot P_i}{T_i} \right) + M_{HC, out} - M_{HC, i}$$

where:

- $M_{HC}$  = hydrocarbon mass in grams
- $M_{HC,out}$  = mass of hydrocarbon exiting the enclosure, in the case of fixed-volume enclosures for diurnal emission testing (grams)
- $M_{HC,i}$  = mass of hydrocarbon entering the enclosure, in the case of fixed volume enclosures for diurnal emission testing (grams)
- $C_{HC}$  = hydrocarbon concentration in the enclosure (ppm carbon (NB: ppm carbon = ppm propane x 3))
- V = enclosure volume in cubic metres as measured in section 2.1.1.
- T = ambient temperature in the enclosure in K,
- P = barometric pressure in kPa,
- k = 17,6;

where:

- i is the initial reading.
- f is the final reading'

# Appendix 2

36. The following new Appendix 2 is added:

# 'Appendix 2

Diurnal ambient temperature profile for the calibration of the enclosure and the diurnal emission test

Alternative diurnal ambient temperature profile for the calibration of the enclosure in accordance with Appendix 1, sections 1.2 and 2.3.9

Tim (hou		Temperature	Time	Temperature
calibration	test	(°C <sub>i</sub> )	(hours)	(°C <sub>i</sub> )
16	0	20	0	35,6
17	1	20,2	1	35,3
18	2	20,5	2	34,5
19	3	21,2	3	33,2
20	4	23,1	4	31,4
21	5	25,1	5	29,7
22	6	27,2	6	28,2
23	7	29,8	7	27,2
24	8	31,8	8	26,1
0	9	33,3	9	25,1
1	10	34,4	10	24,3
2	11	35	11	23,7
3	12	34,7	12	23,3
4	13	33,8	13	22,9
5	14	32	14	22,6
6	15	30	15	22,2
7	16	28,4	16	22,5
8	17	26,9	17	24,2
9	18	25,2	18	26,8
10	19	24	19	29,6
11	20	23	20	31,9
12	21	22	21	33,9
13	22	20,8	22	35,1
14	23	20,2	23	35,4
15	24	20	24	35,6'

# ANNEX VII

37. A new Annex VII is introduced as follows:

'ANNEX VII

#### TYPE VI TEST

(Verifying the average low ambient temperature carbon monoxide and hydrocarbon tailpipe emissions after a cold start)

#### 1. INTRODUCTION

This Annex applies only to vehicles with positive-ignition engines. It describes the equipment required and the procedure for the Type VI test defined in section 5.3.5 of Annex I in order to verify the emissions of carbon monoxide and hydrocarbons at low ambient temperatures. Topics addressed in this Annex include:

- 1. Equipment requirements;
- 2. Test conditions;
- 3. Test procedures and data requirements.
- 2. TEST EQUIPMENT

# 2.1. Summary

2.1.1. This chapter deals with the equipment needed for low ambient temperature exhaust emission tests on positive-ignition vehicles. Equipment required and specifications are equivalent to the requirements for the Type I test as specified in Annex III, with appendices, if specific requirements for the Type VI test are not prescribed. Sections 2.2 to 2.6 describe deviations applicable to Type VI low ambient temperature testing.

# 2.2. Chassis dynamometer

- 2.2.1. The requirements of section 4.1 of Annex III apply. The dynamometer must be adjusted to simulate the operation of a vehicle on the road at 266 °K (-7 ° C). Such adjustment may be based on a determination of the road load force profile at 266 °K (-7 ° C). Alternatively the driving resistance determined according to Appendix 3 of Annex III may be adjusted for a 10 % decrease of the coast-down time. The technical service may approve the use of other methods of determining the driving resistance.
- 2.2.2. For calibration of the dynamometer the provisions of Appendix 2 of Annex III apply.

#### 2.3. Sampling system

2.3.1. The provisions of section 4.2 of Annex III and Appendix 5 of Annex III apply. Section 2.3.2 in Appendix 5 is modified to read: "The piping configuration, flow capacity of the CVS, and the temperature and specific humidity of the dilution air (which may be different from the vehicle combustion air source) must be controlled so as to virtually eliminate water condensation in the system (a flow of 0,142 to 0,165 m<sup>2</sup>/s is sufficient for most vehicles)."

# 2.4. Analytical equipment

- 2.4.1. The provisions of section 4.3 of Annex III apply, but only for carbon monoxide, carbon dioxide, and hydrocarbon testing.
- 2.4.2. For calibrations of the analytical equipment the provisions of Appendix 6 of Annex III apply.

#### 2.5. Gases

2.5.1. The provisions of section 4.5 of Annex III apply, where they are relevant.

# 2.6. Additional equipment

2.6.1. For equipment used for the measurement of volume, temperature, pressure and humidity the provisions in sections 4.4 and 4.6 of Annex III apply.

# 3. TEST SEQUENCE AND FUEL

#### 3.1. General requirements

3.1.1. The test sequence in Figure VII.1 shows the steps encountered as the test vehicle undergoes the procedures for the Type VI test. Ambient temperature levels encountered by the test vehicle must average: 266 °K (-7 °C) ± 3 °K and must:

not be less than 260 °K (-13 °C), no more than 272 °K (-1 °C). The temperature may:

not fall below 263 °K (-10 °C), or exceed 269 °K (-4 °C)

for more than three consecutive minutes.

3.1.2. The test cell temperature monitored during testing must be measured at the output of the cooling fan (section 5.2.1 of this Annex). The ambient temperature reported must be an arithmetic average of the test cell temperatures measured at constant intervals no more than one minute apart.

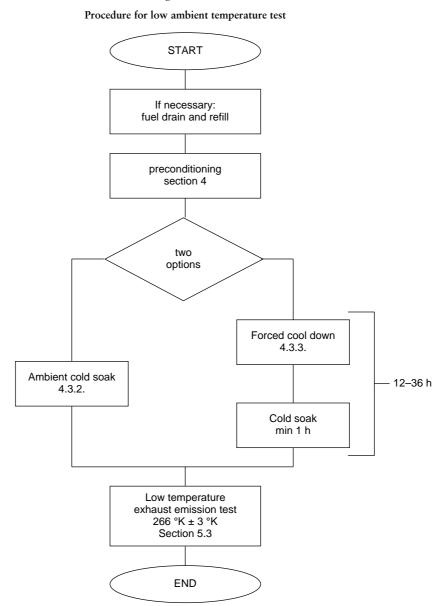
# 3.2. Test procedure

The part one urban driving cycle according to Figure III.1.1 in Annex III – Appendix 1, consists of four elementary urban cycles which together makes a complete part one cycle.

3.2.1. Start of engine, start of the sampling and the operation of the first cycle must be in accordance with Table III.1.2 and Figure III.1.2.

#### 3.3. Preparation for the test

3.3.1. For the test vehicle the provisions of section 3.1 of Annex III apply. For setting the equivalent inertia mass on the dynamometer the provisions of section 5.1 of Annex III apply.



# Figure VII.1

L	350/40	EN

#### 3.4. Test fuel

3.4.1. The test fuel used must have the specification that follows from the provisions in section 3 of Annex IX. A manufacturer may chose to use the test fuel specified in section 1 of Annex IX.

# 4. VEHICLE PRECONDITIONING

#### 4.1. Summary

4.1.1. To ensure reproducible emission tests, the test vehicles must be conditioned in a uniform manner. The conditioning consists of a preparatory drive on a chassis dynamometer followed by a soak period before the emission test according to 4.3.

### 4.2. Preconditioning

- 4.2.1. The fuel tank(s) must be filled with the specified test fuel. If the existing fuel in the fuel tank(s) does not meet the specifications contained in 3.4.1, the existing fuel must be drained prior to the fuel fill. The test fuel must be at a temperature less than or equal to 289 °K (+ 16 °C). For the above operations the evaporative emission control system must neither be abnormally purged nor abnormally loaded.
- 4.2.2. The vehicle is moved to the test cell and placed on the chassis dynamometer.
- 4.2.3. The preconditioning consists of the driving cycle according to Annex III Appendix 1 Figure III.1.1, parts one and two. At the request of the manufacturer, vehicles with a positive-ignition engine may be preconditioned with one Part I and two Part II driving cycles.
- 4.2.4. During the preconditioning the test cell temperature must remain relatively constant and not be higher than 303 °K (30 °C).
- 4.2.5. The drive-wheel tyre pressure must be set in accordance with the provisions of section 5.3.2 of Annex III.
- 4.2.6. Within ten minutes of completion of the preconditioning, the engine must be switched off.
- 4.2.7. If requested by the manufacturer and approved by the technical service, additional preconditioning may in exceptional cases be allowed. The technical service may also choose to conduct additional preconditioning. The additional preconditioning consists of one or more driving schedules of the part one cycle as described in Annex III

   Appendix 1. The extent of such additional preconditioning must be recorded in the test report.

#### 4.3. Soak methods

- 4.3.1. One of the following two methods, to be selected by the manufacturer, must be utilized to stabilize the vehicle before the emission test.
- 4.3.2. *Standard method.* The vehicle is stored for not less than 12 hours nor for more than 36 hours prior to the low ambient temperature tailpipe emission test. The ambient temperature (dry bulb) during this period must be maintained at an average termperature of:

266 °K (-7 °C)  $\pm$  3 °K during each hour of this period and must not be less than 260 °K (-13 °C) nor more than 272 (-1 °C). In addition, the temperature may not fall below 263 °K (-10 °C) nor more than 269 °K (-4 °C) for more than three consecutive minutes.

- 4.3.3. *Forced method* (<sup>1</sup>). The vehicle must be stored for not more than 36 hours prior to the low ambient temperature tailpipe emission test.
- 4.3.3.1. The vehicle must not be stored at ambient temperatures which exceed 303 °K (30 °C) during this period.
- 4.3.3.2. Vehicle cooling may be accomplished by force-cooling the vehicle to the test temperature. If cooling is augmented by fans, the fans must be placed in a vertical position so that the maximum cooling of the drive train and engine is achieved and not primarily the sump. Fans must not be placed under the vehicle.

<sup>(1)</sup> The provisions concerning "forced cool down methods" must be re-examined without delay in accordance with the procedure laid down in Article 13 of Directive 70/156/EEC.

#### 4.3.3.3. The ambient temperature need only be stringently controlled after the vehicle has been cooled to:

266 °K (-7 °C) ± 2 °K,

as determined by a representative bulk oil temperature. A representative bulk oil temperature is the temperature of the oil measured near the middle of the oil, not at the surface or at the bottom of the oil sump. If tow or more diverse locations in the oil are monitored, they must all meet the temperature requirements.

4.3.3.4. The vehicle must be stored for at least one hour after is has been cooled to 266 °K (-7 °C)  $\pm$  2 °K, prior to the low ambient temperature tailpipe emission test. The ambient temperature (dry bulb) during this period must average 266 °K (-7 °C)  $\pm$  3 °K, and must:

not be less than 260 °K (-13 °C) nor more than 272 °K (-1 °C),

In addition, the temperature may:

not fall below 263 °K (-10 °C) or exceed 269 °K (-4 °C),

for more than three consecutive minutes.

4.3.4. If the vehicle is stabilized at 266 °K (-7 °C), in a separate area and is moved through a warm area to the test cell, the vehicle must be restabilized in the test cell for at least six times the period the vehicle is exposed to warmer temperatures. The ambient temperature (dry bulb) during this period

must average 266 °K (-7 °C) ± 3 °K and must not be less than 260 °K (-13 °C) nor more than 272 °K (-1 °C).

In addition, the temperature may:

not fall below 263 °K (-10 °C) or exceed 269 °K (-4 °C), for more than three consecutive minutes.

# 5. DYNAMOMETER PROCEDURE

- 5.1. Summary
- 5.1.1. The emission sampling is performed over a test procedure consisting of the part one cycle (Annex III Appendix 1 Figure III.1.1). Engine start-up, immediate sampling, operation over the part one cycle and engine shut-down make a complete low ambient temperature test, with a total test time of 780 seconds. The tailpipe emissions are diluted with ambient air and a continuously proportional sample is collected for analysis. The exhaust gases collected in the bag are analysed for hydrocarbons, carbon monoxide, and carbon dioxide. A parallel sample of the dilution air is similarly analysed for carbon monoxide, hydrocarbons and carbon dioxide.
- 5.2. Dynamometer operation
- 5.2.1. Cooling fan
- 5.2.1.1. A cooling fan is positioned so that cooling air is appropriately directed to the radiator (water cooling) or to the air intake (air-cooling) and to the vehicle.
- 5.2.1.2. For front-engined vehicles, the fan must be positioned in front of the vehicle, within 300 mm of it. In the case of rear-engined vehicles or if the above arrangement is impractical, the cooling fan must be positioned so that sufficient air is supplied to cool the vehicle.
- 5.2.1.3. The fan speed must be such that, within the operating range of 10 km/h to at least 50 km/h, the linear velocity of the air at the blower outlet is within  $\pm 5$  km/h of the corresponding roller speed. The final selection of the blower must have the following characteristics:
  - area: at least  $0,2 \text{ m}^2$ ,
  - height of the lower edge above ground: approximately 20 cm.

As an alternative the blower speed must be at least 6 m/s (21,6 km/h). At the request of the manufacturer, for special vehicles (e. g. vans, off-road) the height of the cooling fan may be modified.

L	350/42	EN

- 5.2.1.4. The vehicle speed as measured from the dynamometer roll(s) must be used (section 4.1.4.4 of Annex III).
- 5.2.3. Preliminary testing cycles may be carried out if necessary, to determine how best to actuate the accelerator and brake controls so as to achieve a cycle approximating to the theoretical cycle within the prescribed limits, or to permit sampling system adjustment. Such driving must be carried out before "START" according to Figure VII.1.
- 5.2.4. Humidity in the air must be kept low enough to prevent condensation on the dynamometer roll(s).
- 5.2.5. The dynamometer must be thoroughly warmed as recommended by the dynamometer manufacturer, and using procedures or control methods that assure stability of the residual frictional horsepower.
- 5.2.6. The time between dynamometer warming and the start of the emission test must be no longer than 10 minutes if the dynamometer bearings are not independently heated. If the dynamometer bearings are independently heated, the emission test must begin no longer than 20 minutes after dynamometer warming.
- 5.2.7. If the dynamometer horsepower must be adjusted manually, it must be set within one hour prior to the tailpipe emission test phase. The test vehicle may not be used to make the adjustment. The dynamometer, using automatic control of preselectable power settings, may be set at any time prior to the beginning of the emission test.
- 5.2.8. Before the emission test driving schedule may begin, the test cell temperature must be 266 °K (-7 °C)  $\pm$  2 °K, as measured in the air stream of the cooling fan with a maximum distance of 1 m-1,5 m from the vehicle.
- 5.2.9. During operation of the vehicle the heating and defrosting devices must be shut off.
- 5.2.10. The total driving distance or roller revolutions measured are recorded.
- 5.2.11. A four-wheel drive vehicle must be tested in a two-wheel drive mode of operation. The determination of the total road force for dynamometer setting is performed while operating the vehicle in its primary designed driving mode.

# 5.3. Performing the test

5.3.1. The provisions of sections 6.2 to 6.6, excluding 6.2.2, of Annex III apply in respect of starting the engine, carrying out the test and taking the emission samples. The sampling begins before or at the initiation of the engine start-up procedure and ends on conclusion of the final idling period of the last elementary cycle of the part one (urban driving cycle), after 780 seconds.

The first driving cycle starts with a period of 11 seconds idling as soon as the engine has started.

- 5.3.2. For the analysis of the sampled emissions the provisions of section 7.2 of Annex III apply. In performing the exhaust sample analysis the technical service must exercise care to prevent condensation of water vapour in the exhaust gas sampling bags.
- 5.3.3. For the calculations of the mass emissions the provisions of section 8 of Annex III apply.

# 6. OTHER REQUIREMENTS

- 6.1. Irrational emission control strategy
- 6.1.1. Any irrational emission control strategy which results in a reduction in effectiveness of the emission control system under normal operating conditions at low temperature driving, so far as not covered by the standardized emission tests, may be considered a defeat device."

Annexes VII, VIII and IX become Annexes VIII, IX and X.

# ANNEX VIII

38. The first subparagraph of section 6 reads as follows:

"At the start of the test (0 km), and every 10 000 km ( $\pm$  400 km) or more frequently, at regular intervals until having covered 80 000 km, tailpipe emissions are measured in accordance with the type I test as defined in section 5.3.1 of Annex I. The limit values to be complied with are those laid down in section 5.3.1.4 of Annex I."

#### ANNEX IX

39. Annex IX is replaced by the following text:

EN

#### 'ANNEX IX

# SPECIFICATIONS OF REFERENCE FUELS

1. TECHNICAL DATA OF THE REFERENCE FUEL TO BE USED FOR TESTING VEHICLES EQUIPPED WITH POSITIVE-IGNITION ENGINES

# Type: Unleaded petrol

Parameter	Unit	Limits (1)		Test Method	Publication	
rarameter	Onit	Minimum	Maximum	Test Method	Publication	
Research octane number, RON		95,0	_	EN 25164	1993	
Motor octane number, MON		85,0	_	EN 25163	1993	
Density at 15 °CN	kg/m <sup>3</sup>	748	762	ISO 3675	1995	
Reid vapour pressure	kPa	56,0	60,0	EN 12	1993	
Distillation:						
<ul> <li>initial boiling point</li> </ul>	°C	24	40	EN-ISO 3405	1988	
- evaporated at 100 °C	% v/v	49,0	57,0	EN-ISO 3405	1988	
- evapored at 150 °C	% v/v	81,0	87,0	EN-ISO 3405	1988	
<ul> <li>final boiling point</li> </ul>	°C	190	215	EN-ISO 3405	1998	
Residue	%	_	2	EN-ISO 3405	1998	
Hydrocarbon analysis:						
- olefins	% v/v	_	10	ASTM D 1319	1995	
– aromatics ( <sup>3</sup> )	% v/v	28,0	40,0	ASTM D 1319	1995	
– benzene	% v/v	—	1,0	pr. EN 12177	[1998] ( <sup>2</sup> )	
- saturates	% v/v	—	balance	ASTM D 1319	1995	
Carbon/hydrogen ratio		report	report			
Oxidation stability (4)	min.	480	_	EN-ISO 7536	1996	
Oxygen content ( <sup>5</sup> )	% m/m	_	2,3	EN 1601	[1997] ( <sup>2</sup> )	
Existent gum	mg/ml	_	0,04	EN-ISO 6246	[1997] ( <sup>2</sup> )	
Sulphur content ( <sup>6</sup> )	mg/kg	_	100	pr. EN-ISO/DIS 14596	[1998] ( <sup>2</sup> )	
Copper corrosion at 50 °C		_	1	EN-ISO 2160	1995	
Lead content	g/l	_	0,005	EN 237	1996	
Phosphorus content	g/l	-	0,0013	ASTM D 3231	1994	

(1) The values quoted in the specification are "true values". In establishment of their limit values the terms of ISO 4259 "Petroleum products – Determination and application of precision data in relation to methods of test" have been applied and in fixing a minimum value, a minimum difference of 2R above zero has been taken into account; in fixing a maximum and minimum value, the minimum difference is 4R (R = reproducibility).

Notwithstanding this measure, which is necessary for statistical reasons, the manufacturer of fuels should nevertheless aim at a zero value where the stipulated maximum value is 2R and at the mean value in the case of quotations of maximum and minimum limits. Should it be necessary to clarify the question as to whether a fuel meets the requirements of the specifications, the terms of ISO 4259 should be applied.

(2) The month of publication will be completed in due course.

(3) The reference fuel used to approve a vehicle against the limit values set out in row B of the table in section 5.3.1.4 of Annex I to this Directive shall have a maximum aromatics content of 35 % v/v. The Commission will as soon as possible, but no later than 31 December 1999, bring forward a modification to this Annex reflecting the market average for fuel aromatics content in respect of the fuel defined in Annex III of Directive 98/70/EC.

(<sup>4</sup>) The fuel may contain oxidation inhibitors and metal deactivators normally used to stabilise refinery gasoline streams, but detergent/dispersive additives and solvent oils must not be added.

(5) The actual oxygen content of the fuel for the Type I and IV tests shall be reported. In addition the maximum oxygen content of the reference fuel used to approve a vehicle against the limit values set out in row B of the table in section 5.1.3.4 of the Annex I to this Directive shall be 2,3 %. The Commission will as soon as possible, but no later than 31 December 1999, bring forward a modification to this Annex reflecting the market average for fuel oxygen content of the fuel defined in Annex III of Directive 98/70/EC.

(6) The actual sulphur content of the fuel used for the Type I test shall be reported. In addition the reference fuel used to approve a vehicle against the limit values set out in row B of the table in section 5.1.3.4 of Annex I to this Directive shall have a maximum sulphur content of 50 ppm. The Commission will as soon as possible, but no later than 31 December 1999, bring forward a modification to this Annex reflecting the market average for fuel sulphur content in respect of the fuel defined in Annex III of Directive 98/70/EC.

# 2. TECHNICAL DATA OF THE REFERENCE FUEL TO BE USED FOR TESTING VEHICLES EQUIPPED WITH A DIESEL ENGINE

Parameter	Unit	Limi	its (1)	Test Method	Publication
rarameter	Unit	Min	Max	lest Method	Publication
Cetane number ( <sup>2</sup> )		52,0	54,0	EN-ISO 5165	1998 ( <sup>3</sup> )
Density at 15 °C	kg/m <sup>3</sup>	833	837	EN-ISO 3675	1995
Distillation — 50 % point — 95 % point	°C °C	245 345		EN-ISO 3405 EN-ISO 3405	1988 1988
<ul> <li>final boiling point</li> </ul>	°C	_	370	EN-ISO 3405	1988
Flash point	°C	55	-	EN 22719	1993
CFPP	°C	_	-5	EN 116	1981
Viscosity at 40 °C	mm²/s	2,5	3,5	EN-ISO 3104	1996
Polycyclic aromatic hydrocarbons	% m/m	3	6,0	IP 391	1995
Sulphur content ( <sup>4</sup> )	mg/kg	_	300	pr. EN-ISO/DIS 14596	1998 ( <sup>3</sup> )
Copper corrosion		_	1	EN-ISO 2160	1995
Conradson carbon residue (10 % DR)	% m/m	_	0,2	EN-ISO 10370	1995
Ash content	% m/m	_	0,01	EN-ISO 6245	1995
Water content	% m/m	_	0,05	EN-ISO 12937	[1998] ( <sup>3</sup> )
Neutralisation (stron acid) number	mg KOH/g	_	0,02	ASTM D 974-95	1998 ( <sup>3</sup> )
Oxidation stability (5)	mg/ml	_	0,025	EN-ISO 12205	1996
New and better method for polycyclic aromatics under development	% m/m	_	_	EN 12916	[1997] ( <sup>3</sup> )

(1) The values quoted in the specification are "true values". In establishment of their limit values the terms of ISO 4259 "Petroleum products – Determination and application of precision data in relation to methods of test" have been applied and in fixing a minimum value, a minimum difference of 2R above zero has been taken into account; in fixing a maximum and minimum value, the minimum difference is 4R (R = reproducibility).

Notwithstanding this measure, which is necessary for statistical reasons, the manufacturer of fuels should nevertheless aim at a zero value where the stipulated maximum value is 2R and at the mean value in the case of quotations of maximum and minimum limits. Should it be necessary to clarify the question as to whether a fuel meets the requirements of the specifications, the terms of ISO 4259 should be applied.

(2) The range for cetane number is not in accordance with the requirement of a minimum range of 4R. However, in the case of a dispute between fuel supplier and fuel user, the terms in ISO 4259 may be used to resolve such disputes provided replicate measurements, of sufficient number to archive the necessary precision, are made in preference to single determinations.

(3) The month of publication will be completed in due course.

(4) The actual sulphur content of the fuel used for the Type I test shall be reported. In addition the reference fuel used to approve a vehicle against the limit values set out in row B of the table in section 5.1.3.4 of Annex I to this Directive shall have a maximum sulphur content of 50 ppm. The Commission will as soon as possible, but no later than 31 December 1999, bring forward a modification to this Annex reflecting the market average for fuel sulphur content in respect of the fuel defined in Annex III of Directive 98/70/EC.

(5) Even though oxidation stability is controlled, it is likely that shelf life will be limited. Advice should be sought from the supplier as to storage conditions and life.

Type: Diesel fuel

# 3. TECHNNICAL DATA OF THE REFERENCE FUEL TO BE USED FOR TESTING VEHICLES EQUIPPED WITH POSITIVE-IGNITION ENGINES AT LOW AMBIENT TEMPERATURE TYPE VI TEST (<sup>1</sup>)

#### Type: Unleaded premium petrol

Parameter	Unit	Limits ( <sup>2</sup> )		- Test Method	Publication
Parameter	Unit	Min	Max	- Test Method	Publication
Research octane number, RON		95,0	_	EN 25164	1993
Motor octane number, MON		85,0	_	EN 25163	1993
Density at 15 °C	kg/m <sup>3</sup>	748	775	ISO 3675	1995
Reid vapour presssure	kPa	56,0	95,0	EN 12	1993
Distillation					
<ul> <li>initial boiling point</li> </ul>	°C	24	40	EN-ISO 3405	1988
- evaporated at 100 °C	% v/v	49,0	57,0	EN-ISO 3405	1988
<ul> <li>evaporated at 150 °C</li> </ul>	% v/v	81,0	87,0	EN-ISO 3405	1988
<ul> <li>final boiling point</li> </ul>	°C	190	215	EN-ISO 3405	1988
Residue	%	_	2	EN-ISO 3405	
Hydrocarbon analysis:					
- olefins	% v/v	_	10	ASTM D 1319	1995
<ul> <li>aromatics (<sup>4</sup>)</li> </ul>	% v/v	28,0	40,0	ASTM D 1319	1995
– benzene	% v/v	—	1,0	pr. EN 12177	[1998] ( <sup>3</sup> )
— saturates		—	balance	ASTM D 1319	1995
Carbon/hydrogen ratio		report	report		
Oxidation stability ( <sup>5</sup> )	mn.	480	_	EN-ISO 7536	1996
Oxygen content ( <sup>6</sup> )	% m/m	_	2,3	EN 1601	[1997] ( <sup>3</sup> )
Existent gum	mg/ml	_	0,04	EN-ISO 6246	[1997] ( <sup>3</sup> )
Sulphur content ( <sup>7</sup> )	mg/kg	_	100	pr. EN-ISO/DIS 14596	[1998] ( <sup>3</sup> )
Copper corrosion at 50 °C		_	1	EN-ISO 2160	1995
Lead content	g/l	_	0,005	EN 237	1996
Phosphorous content	g/l	-	0,0013	ASTM D 3231	1994

(<sup>1</sup>) Petrol having the specification in the above table must be used in low ambient temperature Type VI testing, if the manufacturer does not specifically choose the fuel in section 1 of this Annex in accordance with section 3.4 of Annex VII.

(2) The values quoted in the specification are "true values". In establishment of their limit values the terms of ISO 4259 "Petroleum products — Determination and application of precision data in relation to methods of test" have been applied and in fixing a minimum value, a minimum difference of 2R above zero has been taken into account; in fixing a maximum and minimum value, the minimum difference is 4R (R = reproducibility).

Notwithstanding this measure, which is necessary for statistical reasons, the manufacturer of fuels should nevertheless aim at a zero value where the stipulated maximum value is 2R and at the mean value in the case of quotations of maximum and minimum limits. Should it be necessary to clarify the question as to whether a fuel meets the requirements of the specifications, the terms of ISO 4259 should be applied.

(3) The month of publication will be completed in due course.

(4) The reference fuel used to approve a vehicle against the limit values set out in row B of the table in section 5.3.1.4 of Annex I to this Directive shall have a maximum aromatics content of 35 % v/v. The Commission will as soon as possible, but no later than 31 December 1999, bring forward a modification to this Annex reflecting the market average for fuel aromatics content in respect of the fuel defined in Annex III of Directive 98/70/EC.

(5) The fuel may contain oxidation inhibitors and metal deactivators normally used to stabilise refinery gasoline streams, but detergent/dispersive additives and solvent oils must not be added.

- (6) The actual oxygen content of the fuel used for the Type I and IV tests shall be reported. In addition the maximum oxygen content of the reference fuel used to approve a vehicle against the limit values set out in row B of the table in section 5.1.3.4 of Annex I to this Directive shall be 2,3 %. The Commission will as soon as possible, but no later than 31 December 1999, bring forward a modification to this Annex reflecting the market average for fuel oxygen content in respect of the fuel defined in Annex III of Directive 98/70/EC.
- (7) The actual sulphur content of the fuel used for the Type I test shall be reported. In addition the reference fuel used to approve a vehicle against the limit values set out in row B of the table in section 5.1.3.4 of Annex I to this Directive shall have a maximum sulphur content of 50 ppm. The Commission will as soon as possible, but no later than 31 December 1999, bring forward a modification to this Annex reflecting the market average for fuel sulphur content in respect of the fuel defined in Annex III of Directive 98/70/EC.'

### ANNEX X

40. Section 1.8 of the Appendix is replaced by the following:

'1.8. Test results: CO  $HC + NO_{x}$ Particulates (2) HC (3)  $NO_{\times}\left( ^{3}
ight)$ Type I (g/km) (g/km) (g/km) measured with DF Type II: % Type III: ..... Type IV: g/test Type V: - Durability type: 80 000 km, not applicable (1) - Deterioration factor DF: calculated, fixed (1) Specify the values: ..... Type VI CO (g/km) HC (g/km) Measured value 1.8.1. Written description and/or drawing of the MI: ..... 1.8.2. List and function of all components monitored by the OBD system: ..... 1.8.3. Written description (general working principles) for: ..... 1.8.3.1. Misfire detection (4): 1.8.3.2. Catalyst monitoring (4): 1.8.3.3. Oxygen sensor monitoring (4): .....

28.12.98	EN         Official Journal of the	e European Communities	L 350/47
1.8.3.4.	Other components monitored by the OBD syster	n ( <sup>4</sup> ):	
1.8.3.5.	Catalyst monitoring ( <sup>5</sup> ):		
1.8.3.6.	Particulate trap monitoring ( <sup>5</sup> ):		
1.8.3.7.	Electronic fuelling system actuator monitoring ( <sup>5</sup> )	:	
1.8.3.8.	Other components monitored by the OBD system	n ( <sup>5</sup> ):	
1.8.4.	Criteria for MI activation (fixed number of drivi	ing cycles or statistical method):	
1.8.5.	List of all OBD output codes and formats used	(with explanation of each):	

- (1) Delete where inapplicable.
  (2) For compression-ignition engined vehicles.
  (3) For vehicles equipped with positive-ignition engines.
  (4) In the case of positive-ignition engines.
  (5) In the case of compression-ignition engines.'.

- 41. A new section 1.9 of the Appendix is added as follows:

# '1.9. Emissions data required for roadworthiness testing

Test	CO value (% vol)	Lambda (1)	Engine speed (min <sup>-1</sup> )	Engine oil temperature (°C)
Low idle test		N/A		
High idle test				

(1) Lambda formula: see Annex I, section 5.3.7.3, footnote 1.'.

# ANNEX XI

42. A new Annex XI is added to read as follows:

# 'ANNEX XI

# ON-BOARD DIAGNOSTICS (OBD) FOR MOTOR VEHICLES

#### 1. INTRODUTION

This Annex applies to the functional aspects of on-board diagnostic (OBD) system for the emission control of motor vehicles.

L 350/48	EN	Official Journal of the European Communities	28.12.98
2.	DEFINITIO	NS	
	For the purp	poses of this Annex:	
2.1.		s an on-board diagnostic system for emission control which must have the capa f malfunction by means of fault codes stored in computer memory.	ability of identifying the
2.2.		e' means a category of power-driven vehicles which do not differ in such ess acteristics as defined in Appendix 2.	ential engine and OBD
2.3.	similar exha	ily' means a manufacturer's grouping of vehicles which, through their design ust emission and OBD system characteristics. Each engine of this family must s of this Directive.	h, are expected to have have complied with the
2.4.		ntrol system' means the electronic engine management controller and any emis ast or evaporative system which supplies an input to or receives an output from	
2.5.		a indicator (MI)' means a visible or audible indicator that clearly informs the dri nalfunction of any emission-related component connected to the OBD system	
2.6.		n' means the failure of an emission-related component or system that would be limits in section 3.3.2.	uld result in emissions
2.7.		ir' refers to air introduced into the exhaust system by means of a pump or a s intended to aid in the oxidation of HC and CO contained in the exhaust ga	
2.8.	poor fuel m misfires out exceeding th	ire' means lack of combustion in the cylinder of a positive-ignition engine du etering, poor compression or any other cause. In terms of OBD monitoring of a total number of firing events (as declared by the manufacturer) that we e limits given in section 3.3.2 or that percentage that could lead to an exhaus causing irreversible damage.	it is that percentage of ould result in emissions
2.9.	'Type I test' Appendix 1.	means the driving cycle (Parts One and Two) used for emission approvals, as	s detailed in Annex III,
2.10.	'A driving cy engine shut-	ycle' consists of engine start-up, driving mode where a malfunction would be off.	detected if present, and
2.11.		cycle' means sufficient vehicle operation such that the coolant temperature has starting and reaches a minimum temperature of 343 °K (70 °C).	s risen by a least 22 °K
2.12.	instantaneou schedule tha	refers to feedback adjustments to the base fuel schedule. Short-term fuel trin is adjustments. Long-term fuel trim refers to much more gradual adjustments in short-term trim adjustments. These long-term adjustments compensate for ages that occur over time.	to the fuel calibration
2.13.	corrected for provides the	oad value' refers to an indication of the current airflow divided by peak airflow c altitude, if available. This definition provides a dimensionless number that is service technician with an indication of the proportion of engine capacity that i e as 100 %);	not engine specific and
	CI	$LV = \frac{\text{Current airflow}}{\text{Peak airflow (at sea level)}} \times \frac{\text{Atmospheric pressure (at sea level)}}{\text{Barometric pressure}}$	
2.14.	to a setting	emission default mode' refers to a case where the engine management controlle that does not require an input from a failed component or system where such ld result in an increase in emissions from the vehicle to a level above the	a failed component or
2.15.	'Power take mounted, eq	-off unit' means an engine-driven output provision for the purposes of pow uipment.	ering auxiliary, vehicle
2.16.	inspection, c	ans the availability of all emission-related OBD data including all fault of liagnosis, servicing or repair of emissions-related parts of the vehicle, via the gnostic connection (pursuant to Appendix 1, section 6.5.3.5 of this Annex).	

- 2.17. 'Unrestricted' means
  - access not dependent on an access code obtainable only from the manufacturer, or a similar device, or
  - access allowing evaluation of the data produced without the need for any unique decoding information, unless
    that information itself is standardised.
- 2.18. 'Standardised' means that all data stream information, including all fault codes used, shall be produced only in accordance with industry standards which, by virtue of the fact that their format and their permitted options are clearly defined, provide for a maximum level of harmonisation in the motor vehicle industry, and whose use is expressly permitted in this Directive.

# 3. REQUIREMENTS AND TESTS

- 3.1. All vehicles must be equipped with an OBD system so designed, constructed and installed in a vehicle as to enable it to identify types of deterioration or malfunction over the entire life of the vehicle. In achieving this objective the approval authority must accept that vehicles which have travelled distances in excess of the Type V durability distance, referred to in 3.3.1, may show some deterioration in OBD system performance such that the emission limits given in 3.3.2 may be exceeded before the OBD system signals a failure to the driver of the vehicle.
- 3.1.1 Access to the OBD system required for the inspection, diagnosis, servicing or repair of the vehicle must be unrestricted and standardised. All emission-related fault codes must be consistent with ISO DIS 15031-6 (SAE J 2012, dated July 1996).
- 3.1.2. No later than three months after the manufacturer has provided any authorised dealer or repair shop within the Community with repair information, the manufacturer shall make that information (including all subsequent amendments and supplements) available upon reasonable and non-discriminatory payment and shall notify the approval authority accordingly.

In the event of failure to comply with these provisions the approval authority shall take appropriate measures to ensure that repair information is available, in accordance with the procedures laid down for type-approval and in-service surveys.

- 3.2. The OBD system must be so designed, constructed and installed in a vehicle as to enable it to comply with the requirements of this Annex during conditions of normal use.
- 3.2.1. Temporary disablement of the OBD system
- 3.2.1.1. A manufacturer may disable the OBD system if its ability to monitor is affected by low fuel levels. Disablement must not occur when the fuel tank level is above 20 % of the nominal capacity of the fuel tank.
- 3.2.1.2. A manufacturer may disable the OBD system at ambient engine starting temperatures below 266 °K (-7 °C) or at elevations over 2 500 metres above sea level provided the manufacturer submits data and/or an engineering evaluation which adequately demonstrate that monitoring would be unreliable when such conditions exist. A manufacturer may also request disablement of the OBD system at other ambient engine starting temperatures if he demonstrates to the authority with data and/or an engineering evaluation that misdiagnosis would occur under such conditions.
- 3.2.1.3. For vehicles designed to accommodate the installation of power take-off units, disablement of affected monitoring systems is permitted provided disablement occurs only when the power take-off unit is active.
- 3.2.2. Engine misfire vehicles equipped with positive-ignition engines
- 3.2.2.1. Manufacturers may adopt higher misfire percentage malfunction criteria than those declared to the authority, under specific engine speed and load conditions where it can be demonstrated to the authority that the detection of lower levels of misfire would be unreliable.

3.2.2.2. Manufacturers who can demonstrate to the authority that the detection of higher levels of misfire percentages is still not feasible may disable the misfire monitoring system when such conditions exist.

# 3.3. Description of tests

- 3.3.1. The test are carried out on the vehicle used for the Type V durability test, given in Annex VIII, and using the test procedure in Appendix I to this Annex. Tests are carried out at the conclusion of the Type V durability testing. When no Type V durability testing is carried out, or at the request of the manufacturer, a suitably aged and representative vehicle may be used for these OBD demonstration tests.
- 3.3.2. The OBD system must indicate the failure of an emission-related component or system when that failure results in an increase in emissions above the limits given below:

		Reference mass	Reference mass Mass of carbon monoxide		Mass of hydrocarbons		Mass of oxides of nitrogen		Mass of particulates ( <sup>1</sup> )
	(RW) (CO) L1 (kg) (g/km)		.1	(HC) L2 (g/km)		(NO <sub>x</sub> ) L3 (g/km)		(PM) L4 (g/km)	
Category	Class		Petrol	Diesel	Petrol	Diesel	Petrol	Diesel	Diesel
M ( <sup>2</sup> )	_	all	3,2	3,2	0,4	0,4	0,6	1,2	0,18
$N_1$ ( <sup>3</sup> ) ( <sup>4</sup> )	Ι	$RW \le 1305$	3,2	3,2	0,4	0,4	0,6	1,2	0,18
	II	$1305 < RW \le 1760$	5,8	4,0	0,5	0,5	0,7	1,6	0,23
	III	1760 < RW	7,3	4,8	0,6	0,6	0,8	1,9	0,28

(1) For compression ignition engines.

(2) Except vehicles the maximum mass of which exceeds 2 500 kg.

<sup>(3)</sup> And those Category M vehicles which are specified in note 2.

 $^{(4)}$  The Commission proposal referred to in Article 3(1) of this Directive shall contain the threshold limit values for OBD for 2005/6 for M<sub>1</sub> and N<sub>1</sub> vehicles.

#### 3.3.3. Monitoring requirements for vehicles equipped with positive-ignition engines

In satisfying the requirements of 3.3.2 the OBD system must, at a minimum, monitor for:

- 3.3.3.1. reduction in the efficiency of the catalytic converter with respect to the emissions of HC only;
- 3.3.3.2. the presence of engine misfire in the engine operating region bounded by the following lines:
  - (a) a maximum speed of 4 500min<sup>-1</sup> or 1 000 min<sup>-1</sup> greater than the highest speed occurring during a Type I test cycle, whichever is the lower;
  - (b) the positive torque line (i. e. engine load with the transmission in neutral);
  - (c) a line joining the following engine operating points: the positive torque line at 3 000 min<sup>-1</sup> and a point on the maximum speed line defined in (a) above with the engine's manifold vacuum at 13,33 kPa lower than that at the positive torque line.
- 3.3.3.3. oxygen sensor deterioration
- 3.3.3.4. other emission control system components or systems, or emission-related powertrain components or systems which are connected to a computer, the failure of which may result in tailpipe emissions exceeding the limits given in 3.3.2;
- 3.3.3.5. any other emission-related powertrain component connected to a computer must be monitored for circuit continuity;
- 3.3.3.6. the electronic evaporative emission purge control must, at a minimum, be monitored for circuit continuity.

28.12.98	EN	Official Journal of the European Communities	L 350/51
----------	----	--	----------

3.3.4. Monitoring requirements for vehicles equipped with compression-ignition engines

In satisfying the requirements of 3.3.2 the OBD system must monitor:

- 3.3.4.1. Where fitted, reduction in the efficiency of the catalytic converter;
- 3.3.4.2. Where fitted, the functionality and integrity of the particulate trap;
- 3.3.4.3. The fuel-injection system electronic fuel quantity and timing actuator(s) is/are monitored for circuit continuity and total functional failure;
- 3.3.4.4. Other emission control system components or systems, or emission-related powertrain components or systems, which are connected to a computer, the failure of which may result in tailpipe emissions exceeding the limits given in 3.3.2. Examples of such systems or components are those for monitoring and control of air mass-flow, air volumetric flow (and temperature), boost pressure and inlet manifold pressure (and relevant sensors to enable these functions to be carried out).
- 3.3.4.5. Any other emission-related powertrain component connected to a computer must be monitored for circuit continuity.
- 3.3.5. Manufacturers may demonstrate to the approval authority that certain components or systems need not be monitored if, in the event of their total failure or removal, emissions do not exceed the emission limits given in 3.3.2.
- 3.4. A sequence of diagnostic checks must be initiated at each engine start and completed at least once provided that the correct test conditions are met. The test conditions must be selected in such a way that they all occur under normal driving as represented by the Type I test.
- 3.5. Activation of malfunction indicator (MI)
- 3.5.1. The OBD system must incorporate a malfunction indicator readily perceivable to the vehicle operator. The MI must not be used for any other purpose except to indicate emergency start-up or limp-home routines to the driver. The MI must be visible in all reasonable lighting conditions. When activated, it must display a symbol in conformity with ISO 2575 (<sup>1</sup>). A vehicle must not be equipped with more than one general purpose MI for emission-related problems. Separate specific purpose telltales (e. g. brake system, fasten seat belt, oil pressure, etc.) are permitted. The use of red for an MI is prohibited.
- 3.5.2. For strategies requiring more than two preconditioning cycles for MI activation, the manufacturer must provide data and/or an engineering evaluation which adequately demonstrates that the monitoring system is equally effective and timely in detecting component deterioration. Strategies requiring on average more than 10 driving cycles for MI activation are not accepted. The MI must also activate whenever the engine control enters a permanent emission default mode of operation if the emission limits given in 3.3.2 are exceeded. The MI must operate in a distinct warning mode, e. g. a flashing light, under any period during which engine misfire occurs at a level likely to cause catalyst damage, as specified by the manufacturer. The MI must also activate when the vehicle's ignition is in the 'key-on' position before engine starting or cranking and de-activate after engine starting if no malfunction has previously been detected.
- 3.6. Fault code storage

The OBD system must record code(s) indicating the status of the emission-control system. Separate status codes must be used to identify correctly functioning emission control systems and those emission control systems which need further vehicle operation to be fully evaluated. Fault codes that cause MI activation due to deterioration or malfunction or permanent emission default modes of operation must be stored and that fault code must identify the type of malfunction.

3.6.1. The distance travelled by the vehicle since the MI was activated must be available at any instant through the serial port on the standard link connector (<sup>2</sup>).

<sup>(1)</sup> International Standard ISO 2575-1982 (E), entitled 'Road vehicles - Symbols for controls indicators and tell-tales', Symbol Number 4.36.

<sup>&</sup>lt;sup>2</sup>) This requirement is only applicable to vehicles with an electronic speed input to the engine management provided the ISO standards are completed within a lead time compatible with the application of the technology. It applies to all vehicles entering into service from 1 January 2005.'

3.6.2. In the case of vehicles equipped with positive-ignition engines, misfiring cylinders need not be uniquely identified if a distinct single or multiple cylinder misfire fault code is stored.

# 3.7. Extinguishing the MI

- 3.7.1. For misfire malfunctions at levels likely to cause catalyst damage (as specified by the manufacturer), the MI may be switched to the normal mode of activation if the misfire is not present any more, or if the engine is operated after changes to speed and load conditions where the level of misfire will not cause catalyst damage.
- 3.7.2. For all other malfunctions, the MI may be de-activated after three subsequent sequential driving cycles during which the monitoring system responsible for activating the MI ceases to detect the malfunction and if no other malfunction has been identified that would independently activate the MI.

# 3.8. Erasing a fault code

3.8.1. The OBD system may erase a fault code and the distance travelled and freeze-frame information if the same fault is not re-registered in at least 40 engine warm-up cycles.

#### Appendix 1

# FUNCTIONAL ASPECTS OF ON-BOARD DIAGNOSTIC (OBD) SYSTEMS

# 1. INTRODUCTION

This Appendix describes the procedure of the test according to section 5 of this Annex. The procedure describes a method for checking the function of the on-board diagnostic (OBD) system installed on the vehicle by failure simulation of relevant systems in the engine management or emission control system. It also sets procedures for determining the durability of OBD systems.

The manufacturer must make available the defective components and/or electrical devices which would be used to simulate failures. When measured over the Type I test cycle, such defective components or devices must not cause the vehicle emissions to exceed the limits of section 3.3.2 by more than 20 %.

When the vehicle is tested with the defective component or device fitted, the OBD system is approved if the MI is activated.

# 2. DESCRIPTION OF TEST

- 2.1. The testing of OBD systems consists of the following phases:
  - simulation of malfunction of a component of the engine management or emission control system,
  - preconditioning of the vehicle with a simulated malfunction over preconditioning specified in section 6.2.1,
  - driving the vehicle with a simulated malfunction over the Type I test cycle and measuring the emissions of the vehicle,
  - determining whether the OBD system reacts to the simulated malfunction and indicates malfunction in an appropriate manner to the vehicle driver.
- 2.2. Alternatively, at the request of the manufacturer, malfunction of one or more components may be electronically simulated according to the requirements of section 6.
- 2.3. Manufacturers may request that monitoring take place outside the Type I test cycle if it can be demonstrated to the authority that monitoring during conditions encountered during the Type I test cycle would impose restrictive monitoring conditions when the vehicle is used in service.

.12.98	EN         Official Journal of the European Communities	L 350/5
3.	TEST VEHICLE AND FUEL	
3.1.	Vehicle	
	The test vehicle must meet the requirements of section 3.1 of Annex III.	
3.2.	Fuel	
	The appropriate reference fuel as described in Annex IX must be used for testing.	
4.	TEST TEMPERATURE AND PRESSURE	
4.1.	The test temperature and pressure must meet the requirements of the Type I test as describe	oed in Annex III.
5.	TEST EQUIPMENT	
5.1.	Chassis dynamometer	
	The chassis dynamometer must meet the requirements of Annex III.	
6.	OBD TEST PROCEDURE	
6.1.	The operating cycle on the chassis dynamometer must meet the requirements of Annex III.	
6.2.	Vehicle preconditioning	
6.2.1.	According to the engine type and after introduction of one of the failure modes given in 6. preconditioned by driving at least two consecutive Type I tests (Parts One and Two). Fo engined vehicles an additional preconditioning of two Part Two cycles is permitted.	
6.2.2.	At the request of the manufacturer, alternative preconditioning methods may be used.	
6.3.	Failure modes to be tested	
6.3.1.	Positive-ignition engined vehicles:	
6.3.1.1.	Replacement of the catalyst with a deteriorated or defective catalyst or electronic simulation	n of such a failure.
6.3.1.2.	Engine misfire conditions according to the conditions for misfire monitoring given in s Annex.	section 3.3.3.2 of t
6.3.1.3.	Replacement of the oxygen sensor with a deteriorated or defective oxygen sensor or electron failure.	ic simulation of such
6.3.1.4.	Electrical disconnection of any other emission-related component connected to a po computer.	wertrain manageme
6.3.1.5.	Electrical disconnection of the electronic evaporative purge control device (if equipped). F mode, the Type I test must not be performed.	For this specific failu
6.3.2.	Compression-ignition engined vehicles:	
6.3.2.1.	Where fitted, replacement of the catalyst with a deteriorated or defective catalyst or electron failure.	ic simulation of sucl
6.3.2.2.	Where fitted, total removal of the particulate trap or, where sensors are an integral part of th assembly.	e trap, a defective tr
6.3.2.3.	Electrical disconnection of any fuelling system electronic fuel quantity and timing actuator.	
6.3.2.4.	Electrical disconnection of any other emission-related component connected to a po computer.	wertrain managem
6.3.2.5.	In meeting the requirements of 6.3.2.3 and 6.3.2.4, and with the agreement of the agreement facturer must take appropriate steps to demonstrate that the OBD system will i disconnection occurs.	

6.4.	OBD system test
6.4.1.	Vehicles fitted with positive-ignition engines:
6.4.1.1.	After vehicle preconditioning according to 6.2, the test vehicle is driven over a Type I test (Parts One and Two). The MI must activate before the end of this test under any of the conditions given in 6.4.1.2 to 6.4.1.5. The technical service may substitute those conditions by others in accordance with 6.4.1.6. However, the total number of failures simulated must not exceed 4 for the purpose of type-approval.
6.4.1.2.	Replacement of a catalyst with a deteriorated or defective catalyst or electronic simulation of a deteriorated or defective catalyst that results in emissions exceeding the HC limit given in section 3.3.2 of this Annex.
6.4.1.3.	An induced misfire condition according to the conditions for misfire monitoring given in section 3.3.3.2 of this Annex that results in emissions exceeding any of the limits given in 3.3.2.
6.4.1.4.	Replacement of an oxygen sensor with a deteriorated or defective oxygen sensor or electronic simulation of a deteriorated or defective oxygen sensor that results in emissions exceeding any of the limits given in section 3.3.2 of this Annex.
6.4.1.5.	Electrical disconnection of the electronic evaporative purge control device (if equipped).
6.4.1.6.	Electrical disconnection of any other emission-related powertrain component connected to a computer that results in emissions exceeding any of the limits given in section 3.3.2 of this Annex.
6.4.2.	Vehicles fitted with compression-ignition engines:
6.4.2.1.	After vehicle preconditioning according to 6.2, the test vehicle is driven over a Type I test (Parts One and Two). The MI must activate before the end of this test under any of the conditions given in 6.4.2.2 to 6.4.2.5. The technical service may substitute those conditions by others in accordance with 6.4.2.5. However, the total number of failures simulated must not exceed four for the purposes of type approval.
6.4.2.2.	Where fitted, replacement of a catalyst with a deteriorated or defective catalyst or electronic simulation of a deteriorated or defective catalyst that results in emissions exceeding limits given in section 3.3.2 of this Annex.
6.4.2.3.	Where fitted, total removal of the particulate trap or replacement of the particulate trap with a defective particulate trap meeting the conditions of 6.3.2.2 that results in emissions exceeding the limits given in section 3.3.2 of this Annex.
6.4.2.4.	With reference to 6.3.2.5, disconnection of any fuelling system electronic fuel quantity and timing actuator that results in emissions exceeding any of the limits given in section 3.3.2 of this Annex.
6.4.2.5.	With reference to 6.3.2.5, disconnection of any other emission-related powertrain component connected to a computer that results in emissions exceeding any of the limits given in section 3.3.2 of this Annex.
6.5.	Diagnostic signals
6.5.1.1.	Upon determination of the first malfunction of any component or system, 'freeze-frame' engine conditions present at the time must be stored in computer memory. Should a subsequent fuel system or misfire malfunction occur, any previously stored freeze-frame conditions must be replaced by the fuel system or misfire conditions (whichever occurs first). Stored engine conditions must include, but are not limited to calculated load value, engine speed, fuel trim value(s) (if available), fuel pressure (if available), vehicle speed (if available), coolant temperature, intake manifold pressure (if available), closed- or open-loop operation (if available) and the fault code which caused the data to be stored. The manufacturer must choose the most appropriate set of conditions facilitating effective repairs for freeze-frame storage. Only one frame of data is required. Manufacturers may choose to store additional frames provided that at least the required frame can be read by a generic scan tool meeting the specifications of 6.5.3.2 and 6.5.3.3. If the fault code causing the conditions to be stored is erased in accordance with section 3.7 of this Annex, the stored engine conditions may also be erased.

6.5.1.2. If available, the following signals in addition to the required freeze-frame information must be made available on demand through the serial port on the standardized data link connector, if the information is available to the on-board computer or can be determined using information available to the on-board computer: diagnostic trouble codes, engine coolant temperature, fuel control system status (closed-loop, open-loop, other), fuel trim, ignition timing advance, intake air temperature, manifold air pressure, air flow rate, engine speed, throttle position sensor output value, secondary air status (upstream, downstream or atmosphere), calculated load value, vehicle speed and fuel pressure.

The signals must be provided in standard units based on the specifications given in 6.5.3. Actual signals must be clearly identified separately from default value or limp-home signals. In addition, the capability to perform bi-directional diagnostic control based on the specifications given in 6.5.3 must be made available on demand through the serial port on the standardized data link connector according to the specifications given in 6.5.3.

- 6.5.1.3. For all emission control systems for which specific on-board evaluation tests are conducted (catalyst, oxygen sensor, etc.), except misfire detection, fuel system monitoring and comprehensive component monitoring, the results of the most recent test performed by the vehicle and the limits to which the system is compared must be made available through the serial data port on the standardized data link connector according to the specifications given in 6.5.3. For the monitored components and systems excepted above, a pass/fail indication for the most recent test results must be available through the data link connector.
- 6.5.1.4. The OBD requirements to which the vehicle is certified (i. e. this Annex or the alternative requirements specified in section 5 of Annex I) and the major emission control systems monitored by the OBD system consistent with 6.5.3.3 must be available through the serial data port on the standardized data link connector according to the specifications given in 6.5.3.
- 6.5.2. The emission control diagnostic system is not required to evaluate components during malfunction if such evaluation would result in a risk to safety or component failure.
- 6.5.3. The emission control diagnostic system must provide for standardised and unrestricted access and conform with the following ISO and/or SAE standards. Some of the ISO standards have been derived from Society of Automotive Engineers Standards and Recommended Practices. Where this is the case, the appropriate SAE reference appears in parentheses.
- 6.5.3.1. One of the following standards with the restrictions as described must be used as the on-board to off-board communications link:

ISO 9141-2 'Road Vehicles – Diagnostic Systems – CARB Requirements for the Interchange of Digital Information';

ISO 11519-4 'Road Vehicles – Low Speed Serial Data Communication – Part 4: Class B Data Communication Interface (SAE J1850)'. Emission-related messages must use the cyclic redundancy check and the three-byte header and not use inter-byte separation or checksums.

ISO DIS 14230 - Part 4 'Road Vehicles - Diagnostic Systems - Keyword Protocol 2000'.

- 6.5.3.2. Test equipment and diagnostic tools needed to communicate with OBD systems must meet or exceed the functional specification given in ISO DIS 15031-4.
- 6.5.3.3. Basic diagnostic data, (as specified in 6.5.1) and bi-directional control information must be provided using the format and units described in ISO DIS 15031-5 and must be available using a diagnostic tool meeting the requirements of ISO DIS 15031-4.
- 6.5.3.4. When a fault is registered, the manufacturer must identify the fault using the most appropriate fault code consistent with those given in section 6.3 of ISO DIS 15031-6 (SAE J2012 dated July 1996), relating to '... Powertrain system diagnostic trouble codes'. The fault codes must be fully accessible by standardized diagnostic equipment complying with the provisions of 6.5.3.2.

The note in section 6.3 of ISO DIS 15031-6 (SAE J2012 - dated July 1996) immediately preceding the list of fault codes in the same section does not apply.

- 6.5.3.5. The connection interface between the vehicle and the diagnostic tester must meet all the requirements of ISO DIS 15031-3. The installation position must be subject to agreement of the approval authority such that it is readily accessible by service personnel but protected from tampering by non-qualified personnel.
- 6.5.3.6. The manufacturer must also make accessible, where appropriate upon payment, to repairers who are not undertakings within the distribution system, the technical information required for the repair or maintenance of motor vehicles unless that information is covered by an intellectual property right or constitutes essential, secret know-how which is identified in an appropriate form; in such case, the necessary technical information must not be withheld improperly.

#### Appendix 2

2.

# ESSENTIAL CHARACTERISTICS OF THE VEHICLE FAMILY

1. PARAMETERS DEFINING THE OBD FAMILY

The OBD family may be defined by basic design parameters which must be common to vehicles within the family. In some cases there may be interaction of parameters. These effects must also be taken into consideration to ensure that only vehicles with similar exhaust emission characteristics are included within an OBD family.

To this end, those vehicle types whose parameters described below are identical are considered to belong to the same engine-emission control/OBD system combination.

Engine:

- combustion process (i. e. positive-ignition, compression-ignition, two-stroke, four-stroke),

- method of engine fuelling (i. e. carburettor or fuel injection).

Emission control system:

- type of catalytic converter (i. e. oxidation, three-way, heated catalyst, other),
- type of particulate trap,
- secondary air injection (i. e. with or without),
- exhaust gas recirculation (i. e. with or without)

OBD parts and functioning:

 the methods of OBD functional monitoring, malfunction detection and malfunction indication to the vehicle driver. EN

### Commission statements

#### Re the European Parliament's Amendment No 25

In the event of negotiations with ACEA not coming to a successful conclusion, the Commission undertakes to consider the introduction of binding legislation.

#### Re the European Parliament's Amendment No 26

The Commission will consider the role of chemical fuel additives in reducing vehicle emissions and will consider proposing measures to ensure or promote the appropriate use of such additives.

# Re point 16 of the Annex

In the context of the roadworthiness test for vehicle emissions covered by Directive 96/96/EC the Commission will consider possible improvements and will submit an appropriate proposal before the end of 1998 to improve the effectiveness of roadworthiness testing of vehicles including, *inter alia*, quality assurance for test results.

Re point 20 of the Annex Annex I, point 7.1, third paragraph (Directive 70/22/EEC)

In making its proposal according to Article 3 of Directive 98/69/EC, the Commission will propose a coherent approach for durability that includes the extension of durability distance, the possible deletion of the type V test and the respective provisions for in-use compliance testing. In making this proposal, the Commission will take account of the requirements applicable in third countries.

### Statement by the European Parliament and the Council

Re Article 5a (new)

The European Parliament and the Council take note of the ongoing discussions between the Commission and the European Automobile Manufacturers Association (ACEA) regarding a voluntary undertaking by the industry to reduce the average  $CO_2$  emissions from passenger vehicles. The European Parliament and the Council express the hope that the discussions produce an early and acceptable result. They welcome improvements to ACEA's draft commitment since March 1998, but stress the need to resolve ambiguities and outstanding issues at the earliest possible opportunity and in the light of the aim of reducing average passenger car fuel consumption to 120 g of  $CO_2/km$ .

# DIRECTIVE 98/70/EC OF THE EUROPEAN PARLIAMENT AND OF THE COUNCIL

# of 13 October 1998

relating to the quality of petrol and diesel fuels and amending Council Directive 93/12/EEC

THE EUROPEAN PARLIAMENT AND THE COUNCIL OF THE EUROPEAN UNION,

Having regard to the Treaty establishing the European Community, and in particular Article 100a thereof,

Having regard to the proposal from the Commission (<sup>1</sup>),

Having regard to the opinion of the Economic and Social Committee (<sup>2</sup>),

Acting in accordance with the procedure laid down in Article 189b of the Treaty (<sup>3</sup>) in the light of the joint text approved on 29 June 1998 by the Conciliation Committee,

- (1)Whereas disparity between the laws or administrative measures adopted by the Member States on specifications of conventional and alternative fuels used by vehicles equipped with positive-ignition and compression-ignition engines creates barriers to trade in the Community and may thereby directly affect the establishment and functioning of the internal market and the international competitiveness of the European vehicle and refining industries; whereas in accordance with the provisions of Article 3b of the Treaty, it therefore appears necessary to approximate the laws in this field;
- (2) Whereas Article 100a(3) of the Treaty envisages that Commission proposals aimed at the establishment and functioning of the internal

market and concerning, *inter alia*, health and environmental protection will take as a base a high level of protection;

- (3) Whereas primary air pollutants such as nitrogen oxides, unburnt hydrocarbons, particulate matter, carbon monoxide, benzenes and other toxic exhaust emissions which contribute to the formation of secondary pollutants such as ozone are emitted in significant amounts through the exhaust and evaporative fumes of motor vehicles thereby posing directly and indirectly a considerable risk to human health and the environment;
- (4) Whereas despite the increasing stringency of vehicle emission limit values laid down by Council Directive 70/220/EEC (<sup>4</sup>), and by Council Directive 88/77/EEC (<sup>5</sup>), further measures to reduce atmospheric pollution caused by vehicles and other sources are necessary in order to achieve satisfactory air quality;
- (5) Whereas Article 4 of Directive 94/12/EC of the European Parliament and of the Council (<sup>6</sup>) introduced a new approach with regard to emission reduction policies for and beyond the year 2000 and required the Commission to examine, *inter alia*, the contribution that improvements in the quality of petrol and diesel and other fuels could make to reducing air pollution;
- (6) Whereas, in addition to an initial stage of fuel specifications beginning in the year 2000, provision must be made for a second stage, to come into effect in 2005, to enable the industry to make the necessary investments to adapt its production plans;

(<sup>6</sup>) OJ L 100, 19.4.1994, p. 42.

<sup>(&</sup>lt;sup>1</sup>) OJ C 77, 11.3.1997, p. 1 and OJ C 209, 10.7.1997, p. 25.

<sup>(&</sup>lt;sup>2</sup>) OJ C 206, 7.7.1997, p. 113.

<sup>(&</sup>lt;sup>3)</sup> Opinion of the European Parliament of 10 April 1997 (OJ C 132, 28.4.1997, p. 170), Council Common Position of 7 October 1997 (OJ C 351, 19.11.1997, p. 1) and Decision of the European Parliament of 18 February 1998 (OJ C 80, 16.3.1998, p. 92). Decision of the European Parliament of 15 September 1998 (OJ C 313, 12.10.1998). Decision of the Council of 17 September 1998.

<sup>(&</sup>lt;sup>4</sup>) OJ L 76, 6.4.1970, p. 1. Directive as last amended by Directive 98/69/EC of the European Parliament and of the Council (see page 1 of this Official Journal).

<sup>(&</sup>lt;sup>5</sup>) OJ L 36, 9.2.1988, p. 33. Directive as last amended by Directive 96/1/EC of the European Parliament and of the Council (OJ L 40, 17.2.1996, p. 1).

- (7) Whereas petrol and diesel fuel complying with the specifications set out in Annexes I, II, III and IV are already available on the market in the European Community;
- (8) Whereas the European auto/oil programme, the details of which are outlined in the Commission's communication on a future strategy for the control of atmospheric emissions from road transport, contributes towards a scientific, technical and economic basis for recommending the introduction at Community level of new environmental fuel specifications for petrol and diesel fuels;
- (9) Whereas the introduction of environmental fuels specifications for petrol and diesel fuels is an important element of the cost-effective package of Europe-wide and national/regional/local measures that should be put into effect, taking into account the costs and benefits of any action;
- (10) Whereas the implementation of a combination of Europe-wide and national/regional/local measures to reduce vehicle emissions is part of the Commission's overall strategy to reduce air emissions from mobile and stationary sources in a way that is balanced and meets cost-benefit criteria;
- (11) Whereas it is necessary to obtain in the short term a reduction, in particular in urban areas, of polluting vehicle emissions, including primary pollutants such as unburnt hydrocarbons and carbon monoxide, secondary pollutants such as ozone, toxic emissions such as benzene and particle emissions; whereas the reduction of polluting vehicle emissions in urban areas can be immediately achieved on motor vehicles through changes in fuel composition;
- (12) Whereas the incorporation of oxygen and the significant reduction in aromatics, olefins, benzene and sulphur can permit better fuel quality to be obtained from an air quality standpoint;
- (13) Whereas the provisions of Council Directive 92/81/EEC of 19 October 1992 on the harmonisation of the structures of excise duties on mineral oils (<sup>1</sup>), and in particular Article 8(4)

thereof, discourage and may prevent Member States from operating excise tax differentiation designed to accelerate fuel quality above Community-wide fuel specifications;

- (14) Whereas the use by Member States of differentiated excise taxation can encourage the introduction of more advanced fuels in line with national priorities, capacity and requirements;
- (15) Whereas the Commission has brought forward a proposal for an Energy Products Directive; whereas this proposal has the objective of, *inter alia*, permitting Member States to make more active use of fiscal incentives through differentiated excise taxation, so as to facilitate the introduction of more advanced fuels;
- (16) Whereas fuel specifications aiming at the reduction of both exhaust and evaporative emissions are generally lacking;
- (17) Whereas atmospheric pollution by lead arising from the combustion of leaded petrol constitutes a risk for human health and the environment; whereas it is a great step forward that by 2000 virtually all petrol-driven road vehicles will be able to run on unleaded petrol and whereas therefore it is appropriate to restrict severely the marketing of leaded petrol;
- (18) Whereas the need for vehicle emission reduction and the availability of the necessary refinery technology justify the setting of environmental fuel specifications for the marketing of unleaded petrol and diesel fuels;
- (19) Whereas it seems appropriate to provide for the availability of two types of diesel and petrol fuel, one of which would be a higher-quality diesel and one of which would be a higher quality petrol; whereas it is appropriate for this higher quality diesel or petrol to replace diesel or petrol of lower quality on the market by 2005; whereas, however, appropriate provision should be made for such replacement to be delayed when application of the date of 2005 in a Member State would cause severe difficulties for its industries in making the necessary changes in its manufacturing facilities;
- (20) Whereas, in order to protect human health and/or the environment in specific agglomerations or in

<sup>(&</sup>lt;sup>1</sup>) OJ L 316, 31.10.1992, p. 12. Directive as last amended by Directive 94/74/EC (OJ L 365, 31.12.1994, p. 46).

specific ecologically sensitive areas with special problems of air quality, Member States should be permitted, subject to a procedure established in this Directive, to require that fuels may be marketed only if they comply with more stringent environmental specifications than established under this Directive; whereas this procedure is a derogation from the information procedure laid down in Directive 98/34/EC of 22 June 1998 of the European Parliament and of the Council laying down a procedure for the provision of information in the field of technical standards and regulations and of rules on information society services (<sup>1</sup>);

- (21) Whereas, in order to ensure compliance with the fuel quality standards required under this Directive, Member States should introduce monitoring systems; whereas such monitoring systems should be based on common procedures for sampling and testing and whereas information on fuel quality collected by Member States should be communicated to the Commission according to a common format;
- Whereas, on the basis of a comprehensive (2.2.)assessment, the Commission is to submit a proposal complementing the mandatory specifications for petrol and diesel fuels referred to in Annexes III and IV to be applied as from 1 January 2005; whereas the Commission's proposal may, as appropriate, also set down environmental specifications for other types of fuel such as liquid petroleum gas, natural gas and biofuels; whereas captive vehicle fleets exist (buses, taxis, commercial vehicles, etc.) which are responsible for a large proportion of urban pollution and would benefit from separate specifications;
- (23) Whereas further developments with regard to reference methods for measuring the specifications set out in this Directive may be desirable in the light of scientific and technical progress; whereas to this end, provisions should be made in order to adapt the Annexes to this Directive to technical progress;
- (24) Whereas Council Directive 85/210/EEC of 20 March 1985 on the approximation of the laws of the Member States concerning the lead content of petrol (<sup>2</sup>), Council Directive 85/536/EEC of 5

December 1985 relating to crude-oil savings through the use of substitute fuel components in petrol (<sup>3</sup>), and Article 1(1)(b) and Article 2(1) of Council Directive 93/12/EEC of 23 March 1993 relating to the sulphur content of certain liquid fuels (<sup>4</sup>), should be repealed accordingly;

- (25) Whereas the transitional measures for Austria referred to in Article 69 of the 1994 Act of Accession include Article 7 of Directive 85/210/EEC; whereas the application of this transitional measure should, for specific reasons of the protection of the environment, be prolonged until 1 January 2000;
- (26) Whereas a *modus vivendi* between the European Parliament, the Council and the Commission concerning the implementing measures for acts adopted in accordance with the procedure laid down in Article 189b of the Treaty ( $^5$ ) was concluded on 20 December 1994,

# HAVE ADOPTED THIS DIRECTIVE:

### Article 1

#### Scope

This Directive sets technical specifications on health and environmental grounds for fuels to be used for vehicles equipped with positive-ignition and compression-ignition engines.

#### Article 2

### Definitions

For the purpose of this Directive:

- 1. 'petrol' means any volatile mineral oil intended for the operation of internal combustion positive-ignition engines for the propulsion of vehicles and falling within CN codes 2710 00 27, 2710 00 29, 2710 00 32, 2710 00 34 and 2710 00 36;
- 2. 'diesel fuels' means gas oils falling within CN codes 2710 00 66 and used for self-propelling vehicles as referred to in Directive 70/220/EEC and Directive 88/77/EEC.

(<sup>4</sup>) OJ L 74, 27.3.1993, p. 81.

<sup>(&</sup>lt;sup>1</sup>) OJ L 204, 21.7.1998, p. 37. Directive as amended by Directive 98/48/EC (OJ L 217, 5.8.1998, p. 18).

<sup>(&</sup>lt;sup>2</sup>) OJ L 96, 3.4.1985, p. 25. Directive as last amended by the 1994 Act of Accession.

<sup>(&</sup>lt;sup>3</sup>) OJ L 334, 12.12.1985, p. 20. Directive as amended by Commission Directive 87/441/EEC (OJ L 238, 21.8.1987, p. 40).

<sup>(&</sup>lt;sup>5</sup>) OJ C 102, 4.4.1996, p. 1.

For gas oils used for engines in non-road mobile machinery and agricultural tractors Member States may require the same sulphur content as defined for diesel fuels in this Directive or the sulphur content as defined for diesel fuels in Directive 93/12/EEC.

# Article 3

# Petrol

1. No later than 1 January 2000, Member States shall prohibit the marketing of leaded petrol within their territory.

- 2. (a) Member States shall ensure that, no later than 1 January 2000, unleaded petrol can be marketed within their territory only if it complies with the environmental specifications set out in Annex I.
  - (b) Without prejudice to the provisions of subparagraph (a), Member States shall, from 1 January 2000, permit the marketing within their territory of unleaded petrol complying with the specifications of Annex III.
  - (c) Member States shall also ensure that, no later than 1 January 2005, unleaded petrol can be marketed within their territory only if it complies with the environmental specifications set out in Annex III.

3. By way of derogation from paragraph 1, a Member State may be allowed, on a request to be submitted to the Commission no later than 31 August 1999, to continue to permit the marketing of leaded petrol, until at the latest 1 January 2005, if it can demonstrate that the introduction of a ban would result in severe socioeconomic problems or would not lead to overall environmental or health benefits because of, *inter alia*, the climatic situation in that Member State.

The lead content of leaded petrol shall not exceed 0,15 g/l and the benzene content shall comply with the specifications in Annex I. The other values of the specifications may remain unchanged compared to the present situation.

4. Notwithstanding the provisions of paragraph 2, a Member State may be authorised, on a request to be submitted to the Commission no later than 31 August 1999, to continue to permit the marketing within its territory, until at the latest 1 January 2003, of unleaded petrol with a sulphur content which does not comply with the specification for sulphur content in Annex I but which does not exceed the current content, if it can demonstrate that severe difficulties would ensue for its industries in making the necessary changes in their manufacturing facilities during the period of time between the date of adoption of this Directive and 1 January 2000. 5. Notwithstanding the provisions of paragraph 2, a Member State may be authorised, on a request to be submitted to the Commission no later than 31 August 2003, to continue to permit the marketing within its territory, until at the latest 1 January 2007, of unleaded petrol with a sulphur content which does not comply with Annex III but which does comply with Annex I, if it can demonstrate that severe difficulties would ensue for its industries in making the necessary changes in their manufacturing facilities during the period of time between the date of adoption of this Directive and 1 January 2005.

6. The Commission may authorise the derogations referred to in paragraphs 3, 4 and 5 in accordance with the Treaty.

The Commission shall notify the Member States and inform the European Parliament and the Council of its decision.

7. Notwithstanding paragraph 1, Member States may continue to permit the marketing of small quantities of leaded petrol with the specifications mentioned in the second subparagraph of paragraph 3 to a maximum of 0,5 % of total sales to be used by old vehicles of a characteristic nature and to be distributed through special interest groups.

# Article 4

# Diesel fuel

- 1. (a) Member States shall ensure that, no later than 1 January 2000, diesel fuel can be marketed within their territory only if it complies with the environmental specifications set out in Annex II.
  - (b) Without prejudice to the provisions of subparagraph (a), Member States shall, from 1 January 2000, permit the marketing within their territory of diesel fuel complying with the specifications of Annex IV.
  - (c) Member States shall also ensure that, no later than 1 January 2005, diesel fuel can be marketed within their territory only if it complies with the environmental specifications set out in Annex IV.

2. Notwithstanding the provisions of paragraph 1, a Member State may be authorised, on a request to be submitted to the Commission no later than 31 August 1999, to continue to permit the marketing within its territory, until at the latest 1 January 2003, of diesel fuel with a sulphur content which does not comply with the specification for sulphur content in Annex II but which does not exceed the current content, if it can demonstrate that severe difficulties would ensue for its industries in making the necessary changes in their manufacturing facilities during the period of time between the date of adoption of this Directive and 1 January 2000. 3. Notwithstanding the provisions of paragraph 1, a Member State may be authorised, on a request to be submitted to the Commission no later than 31 August 2003, to continue to permit the marketing within its territory, until at the latest 1 January 2007, of diesel fuel with a sulphur content which does not comply with Annex IV but which does comply with Annex II, if it can demonstrate that severe difficulties would ensue for its industries in making the necessary changes in their manufacturing facilities during the period of time between the date of adoption of this Directive and 1 January 2005.

4. The Commission may authorise the derogations referred to in paragraphs 2 and 3 in accordance with the Treaty.

The Commission shall notify the Member States and inform the Council and the European Parliament of its decision.

# Article 5

#### Free circulation

No Member State may prohibit, restrict or prevent the placing on the market of fuels which comply with the requirements of this Directive.

#### Article 6

# Marketing of fuels with more stringent environmental specifications

1. By way of derogation from Articles 3, 4 and 5, Member States may require that in specific areas fuels may only be marketed if they comply with more stringent environmental specifications than those provided for in this Directive for all or part of the vehicle fleet with a view to protecting the health of the population in a specific agglomeration or the environment in a specific ecologically sensitive area in a Member State, if atmospheric pollution constitutes or may reasonably be expected to constitute a serious and recurrent problem for human health or the environment.

2. A Member State wishing to make use of a derogation provided for in paragraph 1 shall submit its request in advance, including the justification for it, to the Commission. The justification shall include evidence that the derogation respects the principle of proportionality and that it will not disrupt the free movements of persons and goods.

3. The Member States involved shall provide the Commission with data on ambient air quality for the area in question a well as the predicted effects on air quality of the measures proposed.

4. The Commission shall provide this information to the other Member States without delay.

5. Member States may give their comments on the request and its justification within two months of the date of the Commission's provision of information.

6. The Commission shall take a decision on the request of Member States within three months after the date on which Member States have submitted their comments. The Commission will take Member States' comments into account and will notify them of its decision and inform the European Parliament and the Council at the same time.

7. Any Member State may refer the Commission's decision to the Council within one month of its notification or, in the case of a non-decision, refer the matter to the Council within one month of the expiry of the period referred to in paragraph 6.

8. The Council, acting by a qualified majority, may take a different decision within two months of the matter being referred to it.

# Article 7

### Change in supply of crude oils

If, as a result of exceptional events, a sudden change in the supply of crude oils or petroleum products renders it difficult for the refineries in a Member State to respect the fuel specification requirements of Articles 3 and 4, that Member State shall inform the Commission thereof. The Commission, after informing the other Member States, may authorise higher limit values in that Member State for one or more fuel components for a period not exceeding six months.

The Commission shall notify the Member States and inform the European Parliament and the Council of its decision.

Any Member State may refer the Commission's decision to the Council within one month of its notification.

The Council, acting by a qualified majority, may take a different decision within one month of the matter being referred to it.

#### Article 8

#### Monitoring compliance and reporting

1. Member States shall monitor compliance with the requirements of Articles 3 and 4 on the basis of the analytical methods set out in Annex I and II.

2. The Commission will promote the development of a uniform system for fuel quality monitoring. The Commission may for the purpose of developing such a system request the assistance of the European Committee for Standardisation.

3. The Commission shall establish a common format for the submission of a summary of national fuel quality data no later than 30 June 2000.

4. Each year by 30 June Member States shall submit their summary for the preceding calendar year to the Commission for the first time by 30 June 2002.

# Article 9

# **Review process**

1. The Commission shall, periodically and for the first time not later than 12 months from the date of adoption of this Directive but in any event not later than 31 December 1999, and in the light of the assessment carried out in accordance with the requirements of Article 3 of Directive 98/69/EC of the European Parliament and of the Council of 13 October 1998 relating to measures to be taken against air pollution by emissions from motor vehicles and amending Council Directive 70/220/EEC (<sup>1</sup>), submit to the European Parliament and the Council a proposal for a revision of this Directive as an integral part of the strategy designed to produce effects to meet the requirements of the Community air quality standards and related objectives.

2. The proposal shall contain environmental specifications complementing the mandatory specifications stipulated in Annex III for petrol and Annex IV for diesel fuels on the basis, *inter alia*, of accumulated knowledge concerning requirements on emission reductions related to air quality, the effective functioning of new pollution abatement technologies and developments affecting international fuel markets.

3. In addition to the provisions of paragraphs 1 and 2, the Commission may, *inter alia*, bring forward

 proposals taking into consideration the particular situation of captive fleets and the need to propose levels of specifications for the special fuels they use, - proposals setting levels of specifications applicable to liquid petroleum gas, natural gas and biofuels.

# Article 10

# Procedure for adaptation to technical progress

Any amendments which are necessary in order to adapt the measuring methods as laid down in the right hand section ('tests') of Annexes I, II, III and IV to this Directive, to take account of technical progress, shall be adopted by the Commission assisted by the Committee established in accordance with Article 12 of Directive 96/62/EC (<sup>2</sup>) and in accordance with the procedure laid down in Article 11 of this Directive.

Such adaptation must not result in any direct or indirect modification of the limit values laid down in this Directive or to any change in the dates from which they apply.

# Article 11

# Committee procedure

1. The representative of the Commission shall submit to the committee referred to in Article 10 a draft of the measures to be taken. The committee shall deliver its opinion on the draft within a time limit which the chairman may lay down according to the urgency of the matter. The opinion shall be delivered by the majority laid down in Article 148(2) of the Treaty in the case of decisions which the Council is required to adopt on a proposal from the Commission. The votes of the representatives of the Member States within the committee shall be weighted in the manner set out in that Article. The chairman shall not vote.

2. The Commission shall adopt the measures envisaged if they are in accordance with the opinion of the committee.

If the measures envisaged are not in accordance with the opinion of the committee, or if no opinion is delivered, the Commission shall, without delay, submit to the Council a proposal relating to the measures to be taken. The Council shall act by a qualified majority.

If, on the expiry of three months from the date of referral to the Council, the Council has not acted, the proposed measures shall be adopted by the Commission.

<sup>(1)</sup> See page 1 of this Official Journal.

<sup>(&</sup>lt;sup>2</sup>) OJ L 296, 21.11.1996, p. 55.

EN

Article 12

Repeal and amendment of the Directives related to the fuel quality of petrol and diesel fuels

1. Directives 85/210/EEC, 85/536/EEC and 87/441/EEC are repealed as from 1 January 2000.

2. Directive 93/12/EEC is amended by deleting Article 1(1)(b) and Article 2(1) as from 1 January 2000.

# Article 13

# Transposition into national legislation

1. Member States shall adopt and publish the laws, regulations and administrative provisions necessary to comply with this Directive not later than 1 July 1999. They shall immediately inform the Commission thereof.

Member States shall apply these measures from 1 January 2000.

When Member States adopt these measures, they shall contain a reference to this Directive or shall be accompanied by such reference on the occasion of their official publication. The methods of making such reference shall be laid down by Member States. 2. Member States shall communicate to the Commission the texts of the main provisions of domestic law which they adopt in the field covered by this Directive.

# Article 14

# Austria

Article 7 of Directive 85/210/EEC, as far as the benzene content of petrol referred to in Article 4 of that Directive is concerned, shall, until 1 January 2000, not apply to Austria.

# Article 15

# Entry into force of the Directive

This Directive shall enter into force on the day of its publication in the Official Journal of the European Communities.

#### Article 16

# Addressees

This Directive is addressed to the Member States.

Done at Luxembourg, 13 October 1998.

For the European ParliamentFor the CouncilThe PresidentThe PresidentJ.M. GIL-ROBLESC. EINEM

# ANNEX I

# ENVIRONMENTAL SPECIFICATIONS FOR MARKET FUELS TO BE USED FOR VEHICLES EQUIPPED WITH POSITIVE-IGNITION ENGINES

#### Type: Petrol

D		Lim	its (1)	Test		
Parameter	Unit	Minimum	Maximum	Method	Date of publication	
Research octane number		95	_	EN 25164	1993	
Motor octane number		85	-	EN 25163	1993	
Reid vapour pressure, summer period ( <sup>2</sup> )	kPa	_	60,0	EN 12	1993	
Distillation: evaporated at 100 °C evaporated at 150 °C	% v/v % v/v	46,0 75,0		EN-ISO 3405	1988	
Hydrocarbon analysis: – olefins – aromatics – benzene	% v/v	- - -	18,0 ( <sup>3</sup> ) 42,0 1,0	ASTM D1319 ASTM D1319 pr. EN 12177	1995 1995 1995 (*)	
Oxygen content	% m/m	_	2,7	EN 1601	1996	
Oxygenates: – Methanol, stabilising agents must be added – Ethanol, stabilising	% v/v % v/v	-	3 5	EN 1601 EN 1601	1996 1996	
agents may be necessary — Iso-propyl alcohol — Tert-butyl alcohol	% v/v % v/v % v/v		10 7	EN 1601 EN 1601 EN 1601	1996 1996	
<ul> <li>Iso-butyl alcohol</li> <li>Ethers containing 5 or more carbon atoms per molecule</li> </ul>	% v/v % v/v	-	10 15	EN 1601 EN 1601	1996 1996	
Other oxygenates (4)	% v/v	_	10	EN 1601	1996	
Sulphur content	mg/kg	_	150	pr.EN-ISO/ DIS 14596	1996 (*)	
Lead content	g/l	—	0,005	EN 237	1996	

 $(\ensuremath{^*})$  The month of publication will be completed in due course.

(1) The values quoted in the specification are 'true values'. In the establishment of their limit values the terms of ISO 4259 'Petroleum products – Determination and application of precision data in relation to methods of test' have been applied and in fixing a minimum value, a minimum difference of 2R above zero has been taken into account (R = reproducibility). The results of individual measurements shall be interpreted on the basis of the criteria described in ISO 4259 (published in 1995).

(2) The summer period shall begin no later than 1 May and shall not end before 30 September. For Member States with arctic conditions the summer period shall begin no later than 1 June and not end before 31 August and the RVP is limited to 70 kPa.

(3) Except for unleaded petrol regular (minimum motor octane number (MON) of 81 and a minimum research octane number (RON) of 91) for which the maximum olefin content shall be 21 % v/v. These limits shall not preclude the introduction on to the market of a Member State of another unleaded petrol with lower octane numbers than set out in this Annex.

(<sup>4</sup>) Other mono-alcohols with a final distillation point no higher than the final distillation point laid down in national specifications or, where these do not exist, in industrial specifications for motor fuels.

# ANNEX II

# ENVIRONMENTAL SPECIFICATIONS FOR MARKET FUELS TO BE USED FOR VEHICLES EQUIPPED WITH COMPRESSION IGNITION ENGINES

# Type: Diesel fuel

Description	Unit	Limi	ts ( <sup>1</sup> )	Test		
Parameter		Minimum	Maximum	Method	Date of publication	
Cetane number		51,0	_	EN-ISO 5165	1992	
Density at 15 °C	kg/m <sup>3</sup>	—	845	EN-ISO 3675	1995	
Distillation: 95 % point	°C	_	360	EN-ISO 3405	1988	
Polycyclic aromatic hydrocarbons	% m/m	_	11	IP 391	1995	
Sulphur content	mg/kg	_	350	pr. EN-ISO/ DIS 14596	1996 (*)	

(\*) The month of publication will be completed in due course.

The month of publication will be completed in due course. The values quoted in the specification are 'true values'. In the establishment of their limit values the terms of ISO 4259 'Petroleum products — Determination and application of precision data in relation to methods of test' have been applied and in fixing a minimum value, a minimum difference of 2R above zero has been taken into account (R = reproducibility). The results of individual measurements shall be interpreted on the basis of the criteria described in ISO 4259 (published in 1995).  $(^{1})$ 

# ANNEX III

# ENVIRONMENTAL SPECIFICATIONS FOR MARKET FUELS TO BE USED FOR VEHICLES EQUIPPED WITH POSITIVE IGNITION ENGINES

# Type: Petrol

	Unit	Limi	ts ( <sup>1</sup> )	Test	
Parameter		Minimum	Maximum	Method	Date of publication
Research octane number		95		EN 25164	1993
Motor octane number		85		EN 25163	1993
Reid vapour pressure, summer period	kPa	_			
Distillation: evaporated at 100 °C evaporated at 150 °C	% v/v				
Hydrocarbon analysis: — olefins — aromatic — benzene	% v/v % v/v % v/v	_ _ _	35,0	ASTM D1319	1995
Oxygen content	% m/m	_			
Sulphur content	mg/kg	_	50	pr. EN-ISO/ DIS 14596	1996 (*)
Lead content	g/l	_			

(\*) The month of publication will be completed in due course.

(1) The values quoted in the specification are 'true values'. In the establishment of their limit values the terms of ISO 4259 'Petroleum products – Determination and application of precision data in relation to methods of test' have been applied and in fixing a minimum value, a minimum difference of 2R above zero has been taken into account (R = reproducibility). The results of individual measurements shall be interpreted on the basis of the criteria described in ISO 4259 (published in 1995).

# ANNEX IV

# ENVIRONMENTAL SPECIFICATIONS FOR MARKET FUELS TO BE USED FOR VEHICLES EQUIPPED WITH COMPRESSION IGNITION ENGINES

#### Type: Diesel fuel

	Unit	Limi	ts ( <sup>1</sup> )	Test	
Parameter		Minimum	Maximum	Method	Date of publication
Cetane number			_		
Density at 15 °C	kg/m <sup>3</sup>		_		
Distillation:					
95 % point	°C	_			
Polycyclic aromatic hydrocarbons	% m/m	_			
Sulphur content	mg/kg	_	50	pr. EN-ISO/ DIS 14596	1996 (*)

(\*) The month of publication will be completed in due course.

(1) The values quoted in the specification are 'true values'. In the establishment of their limit values the terms of ISO 4259 'Petroleum products — Determination and application of precision data in relation to methods of test' have been applied and in fixing a minimum value, a minimum difference of 2R above zero has been taken into account (R = reproducibility). The results of individual measurements shall be interpreted on the basis of the criteria described in ISO 4259 (published in 1995).

# Commission statements

# Re Article 3(5) and Article 4(3)

When examining requests for derogations under Article 3(5) and Article 4(3), the Commission will verify whether the derogation is compatible with Community law, including competition law, taking account of the availability in the Community of sufficient quantities of fuels of a satisfactory quality.

# Re the European Parliament's Amendment No 18

The Commission recognises the importance of fiscal incentive measures to encourage the use of improved fuels. It will take due account of this when implementing Council Directive 92/81/EEC and will ensure, within the limits of its powers, that the relevant provisions of that Directive are implemented rapidly.